

# **EVAL-ADM3260MEBZ User Guide**UG-724

One Technology Way • P.O. Box 9106 • Norwood, MA 02062-9106, U.S.A. • Tel: 781.329.4700 • Fax: 781.461.3113 • www.analog.com

## Simple I<sup>2</sup>C and Power Isolation with ADM3260

### **FEATURES**

Simple evaluation kit for ADM3260
Designed to be used with USB-SDP-CABLEZ USB to I<sup>2</sup>C dongle

Micro-MaTch connectors for simple connection

Multiple test points for easy node access

Special layout to minimize electromagnetic interference (EMI)

## **EVALUATION KIT CONTENTS**

**EVAL-ADM3260MEBZ** board 10-way Micro-MaTch cable

### **RELATED DOCUMENTS**

ADM3260 data sheet USB-SDP-CABLEZ user guide

### **GENERAL DESCRIPTION**

This user guide describes information related to the EVAL-ADM3260MEBZ evaluation board. The evaluation board provides an easy way for users to add isolation to the existing USB to I<sup>2</sup>C interface provided by the USB-SDP-CABLEZ dongle through the use of the ADM3260 hot swappable, dual I<sup>2</sup>C isolators with integrated dc-to-dc converter. See Figure 2 and Figure 3 for an example of a USB-SDP-CABLEZ and EVAL-ADM3260MEBZ setup.

The EVAL-ADM3260MEBZ evaluation board is simple to use. All users need to do is to connect it in between the USB-SDP-CABLEZ dongle and a supported evaluation kit from Analog Devices, Inc. (see Figure 2). The result is a 2.5 kV isolation barrier created between the PC and the supported evaluation kit, with I<sup>2</sup>C signal communication and power delivery still maintained.

For additional information on how to achieve data and power transferring across isolation, refer to the ADM3260 data sheet.

Based on the *iso*Power technology, the integrated isolated dc-to-dc converter on the ADM3260 uses high frequency switching elements to transfer power through its transformer. Special care is taken during board layout to meet emissions standards. See the AN-0971 Application Note for board layout recommendations.

For full details, see the ADM3260 data sheet, which must be used in conjunction with this user guide when using the evaluation board.

## **EVALUATION BOARD PHOTO**



Figure 1. EVAL-ADM3260MEBZ Evaluation Board

# UG-724

# **EVAL-ADM3260MEBZ User Guide**

# **TABLE OF CONTENTS**

reatures	,. I	
Evaluation Kit Contents	1	
Related Documents		
General Description		
Evaluation Board Photo		
Revision History	. 2	

Board Connection	3
Evaluation Board Schematic	4
Evaluation Board Layout Layers	5
Ordering Information	7
Bill of Materials	7

## **REVISION HISTORY**

## 10/2017—Rev. 0 to Rev. A

Changes to General Description Section	. 1
Changes to Board Connection Section	. 3
Changes to Figure 4	. 4
Added Figure 6; Renumbered Sequentially	
Changes to Figure 5, Figure 7, and Figure 8	
Changes to Figure 9	
Changes to Table 1	

9/2014—Revision 0: Initial Version

# **BOARD CONNECTION**

Figure 2 and Figure 3 provide an example of the USB-SDP-CABLEZ and EVAL-ADM3260MEBZ setups.



Figure 2. Board Connection Example



Figure 3. Board Connection Diagram

# **EVALUATION BOARD SCHEMATIC**

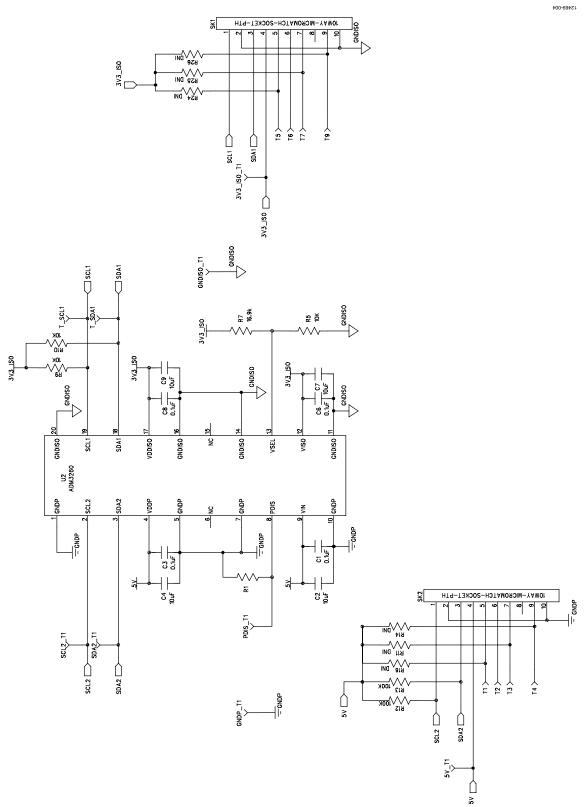


Figure 4. EVAL-ADM3260MEBZ Evaluation Board Schematic

# **EVALUATION BOARD LAYOUT LAYERS**

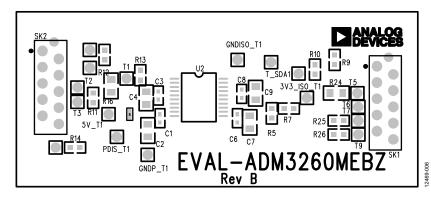


Figure 5. EVAL-ADM3260MEBZ Evaluation Board Layout Layer 1 and Top Silk Screen

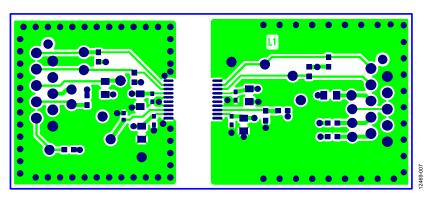


Figure 6. EVAL-ADM3260MEBZ Evaluation Board Layout, Layer 1

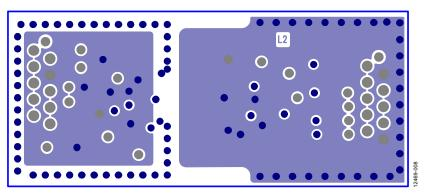


Figure 7. EVAL-ADM3260MEBZ Evaluation Board Layout, Layer 2

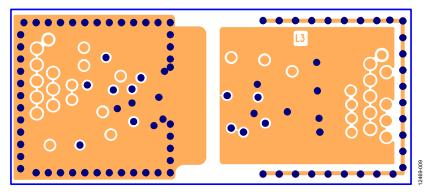


Figure 8. EVAL-ADM3260MEBZ Evaluation Board Layout, Layer 3

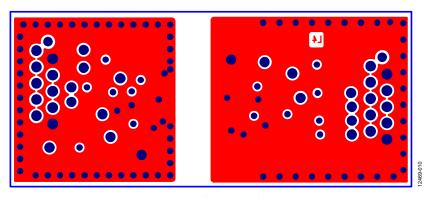


Figure 9. EVAL-ADM3260MEBZ Evaluation Board Layout, Layer 4 (Bottom)

# ORDERING INFORMATION

## **BILL OF MATERIALS**

#### Table 1.

Quantity	Reference Designator	Part Description	Manufacturer/Part Number
4	C1, C3, C6, C8	0.1 μF, 0402, X7R, capacitors	Kemet/C0402C104K4RAC
4	C2, C4, C7, C9	10 μF, 0805, X7R, capacitors	Taiyo Yuden/JMK212B7106KG-T
1	R1	0 Ω, 0402, resistor	Panasonic/ERJ2GE0R00X
3	R5, R9, R10	10 kΩ, 0603, resistors	Vishay Draloric/CRCW060310K0FKEAHP
1	R7	16.9 kΩ, 0603, resistor	Panasonic/ERJP03F1692V
2	SK1, SK2	10-way, female, PTH Micro-MaTch	TE Connectivity/8-215079-0
17	3V3_ISO_T1, 5V_T1, GNDISO_T1, GNDP_T1, PDIS_T1, SCL2_T1, SDA2_T1 to SDA2-T7, T9,T_SCL1,T_SDA1	Printed circuit board (PCB) test point	Not applicable
6	R11, R14, R16, R24, R25, R26	Do not insert, resistor	Not applicable
1	U2	Hot swappable, dual I <sup>2</sup> C isolators with integrated dc-to-dc converter	Analog Devices/ADM3260ARSZ

I<sup>2</sup>C refers to a communications protocol originally developed by Philips Semiconductors (now NXP Semiconductors).



#### ESD Caution

**ESD** (electrostatic discharge) sensitive device. Charged devices and circuit boards can discharge without detection. Although this product features patented or proprietary protection circuitry, damage may occur on devices subjected to high energy ESD. Therefore, proper ESD precautions should be taken to avoid performance degradation or loss of functionality.

#### Legal Terms and Conditions

By using the evaluation board discussed herein (together with any tools, components documentation or support materials, the "Evaluation Board"), you are agreeing to be bound by the terms and conditions set forth below ("Agreement") unless you have purchased the Evaluation Board, in which case the Analog Devices Standard Terms and Conditions of Sale shall govern. Do not use the Evaluation Board until you have read and agreed to the Agreement. Your use of the Evaluation Board shall signify your acceptance of the Agreement. This Agreement is made by and between you ("Customer") and Analog Devices, Inc. ("ADI"), with its principal place of business at One Technology Way, Norwood, MA 02062, USA. Subject to the terms and conditions of the Agreement, ADI hereby grants to Customer a free, limited, personal, temporary, non-exclusive, non-sublicensable, non-transferable license to use the Evaluation Board FOR EVALUATION PURPOSES ONLY. Customer understands and agrees that the Evaluation Board is provided for the sole and exclusive purpose referenced above, and agrees not to use the Evaluation Board for any other purpose. Furthermore, the license granted is expressly made subject to the following additional limitations: Customer shall not (i) rent, lease, display, sell, transfer, assign, sublicense, or distribute the Evaluation Board; and (ii) permit any Third Party to access the Evaluation Board. As used herein, the term "Third Party" includes any entity other than ADI, Customer, their employees, affiliates and in-house consultants. The Evaluation Board is NOT sold to Customer, all rights not expressly granted herein, including ownership of the Evaluation Board, are reserved by ADI. CONFIDENTIALITY. This Agreement and the Evaluation Board shall all be considered the confidential and proprietary information of ADI. Customer may not disclose or transfer any portion of the Evaluation Board to any other party for any reason. Upon discontinuation of use of the Evaluation Board or termination of this Agreement, Customer agrees to promptly return the Evaluation Board to ADI. ADDITIONAL RESTRICTIONS. Customer may not disassemble, decompile or reverse engineer chips on the Evaluation Board. Customer shall inform ADI of any occurred damages or any modifications or alterations it makes to the Evaluation Board, including but not limited to soldering or any other activity that affects the material content of the Evaluation Board. Modifications to the Evaluation Board must comply with applicable law, including but not limited to the RoHS Directive. TERMINATION. ADI may terminate this Agreement at any time upon giving written notice to Customer. Customer agrees to return to ADI the Evaluation Board at that time. LIMITATION OF LIABILITY. THE EVALUATION BOARD PROVIDED HEREUNDER IS PROVIDED "AS IS" AND ADI MAKES NO WARRANTIES OR REPRESENTATIONS OF ANY KIND WITH RESPECT TO IT. ADI SPECIFICALLY DISCLAIMS ANY REPRESENTATIONS, ENDORSEMENTS, GUARANTEES, OR WARRANTIES, EXPRESS OR IMPLIED, RELATED TO THE EVALUATION BOARD INCLUDING, BUT NOT LIMITED TO, THE IMPLIED WARRANTY OF MERCHANTABILITY, TITLE, FITNESS FOR A PARTICULAR PURPOSE OR NONINFRINGEMENT OF INTELLECTUAL PROPERTY RIGHTS. IN NO EVENT WILL ADI AND ITS LICENSORS BE LIABLE FOR ANY INCIDENTAL, SPECIAL, INDIRECT, OR CONSEQUENTIAL DAMAGES RESULTING FROM CUSTOMER'S POSSESSION OR USE OF THE EVALUATION BOARD, INCLUDING BUT NOT LIMITED TO LOST PROFITS, DELAY COSTS, LABOR COSTS OR LOSS OF GOODWILL. ADI'S TOTAL LIABILITY FROM ANY AND ALL CAUSES SHALL BE LIMITED TO THE AMOUNT OF ONE HUNDRED US DOLLARS (\$100.00). EXPORT. Customer agrees that it will not directly or indirectly export the Evaluation Board to another country, and that it will comply with all applicable United States federal laws and regulations relating to exports. GOVERNING LAW. This Agreement shall be governed by and construed in accordance with the substantive laws of the Commonwealth of Massachusetts (excluding conflict of law rules). Any legal action regarding this Agreement will be heard in the state or federal courts having jurisdiction in Suffolk County, Massachusetts, and Customer hereby submits to the personal jurisdiction and venue of such courts. The United Nations Convention on Contracts for the International Sale of Goods shall not apply to this Agreement and is expressly disclaimed.

©2014–2017 Analog Devices, Inc. All rights reserved. Trademarks and registered trademarks are the property of their respective owners.

UG12469-0-10/17(A)



www.analog.com