

v00.1109



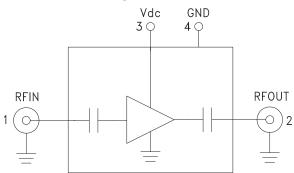


### **Typical Applications**

The HMC-C076 is ideal for:

- Microwave Radio
- Military & Space
- Test Instrumentation
- VSAT

### **Functional Diagram**



# Electrical Specifications, $T_A = +25^{\circ} C$ , Vdc = +7V

Parameter	Min.	Тур.	Max.	Units
Frequency Range	7 - 11			GHz
Vdc Range	6	7	8	V
Gain	5	9		dB
Gain Variation Over Temperature		0.02		dB/ °C
Noise Figure		6		dB
Input Return Loss		12		dB
Output Return Loss		15		dB
Output Power for 1 dB Compression (P1dB)	20	22		dBm
Saturated Output Power (Psat)		25		dBm
Output Third Order Intercept (IP3)		33		dBm
Phase Noise @ 100 Hz, Psat, 9 GHz		-160		dBc/Hz
Phase Noise @ 1 kHz, Psat, 9 GHz		-170		dBc/Hz
Phase Noise @ 10 kHz, Psat, 9 GHz		-180		dBc/Hz
Supply Current		300	360	mA

Information furnished by Analog Devices is believed to be accurate and reliable. However, no responsibility is assumed by Analog Devices for its use, nor for any infringements of patents or other rights of third parties that may result from its use. Specifications subject to change without notice. No license is granted by implication or otherwise under any patent or patent rights of Analog Devices. Trademarks and registered trademarks are the property of their respective owners.

For price, delivery, and to place orders: Analog Devices, Inc., One Technology Way, P.O. Box 9106, Norwood, MA 02062-9106 Phone: 781-329-4700 • Order online at www.analog.com Application Support: Phone: 1-800-ANALOG-D

# ULTRA LOW PHASE NOISE AMPLIFIER MODULE, 7 - 11 GHz

#### Features

Ultra Low Phase Noise: -170 dBc/Hz @ 1 kHz Noise Figure: 6 dB Gain: 9 dB Psat: +25 dBm 50 Ohm Matched Input/Output Single Supply Voltage: +7V @ 300mA Hermetically Sealed Module Field Replaceable SMA Connectors -55 °C to +85 °C Operating Temperature

### **General Description**

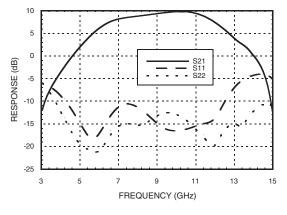
The HMC-C076 is a GaAs HBT Ultra Low Noise Amplifier in a miniature, hermetic module designed to operate between 7 and 11 GHz. This high dynamic range amplifier module provides 9 dB of gain, 6 dB noise figure and up to +25 dBm of output power with a single supply of +7V. The ultra low phase noise contribution of -170 dBc/Hz at 1 kHz offset, enables superior modulation accuracy within transceiver architectures. The wideband distributed amplifier I/O's are internally matched to 50 Ohms and DC blocked for robust performance. The module features removable SMA connectors which can be detached to allow direct connection of the I/O pins to a microstrip or coplanar circuit.



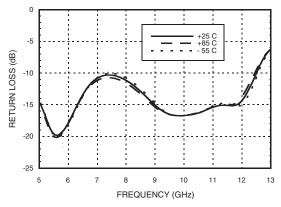
v00.1109



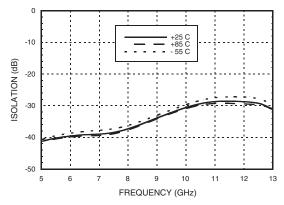
#### Broadband, Gain & Return Loss



Input Return Loss vs. Temperature

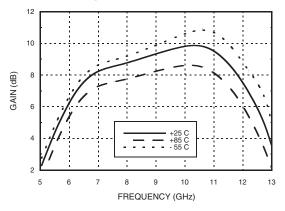


**Reverse Isolation vs. Temperature** 

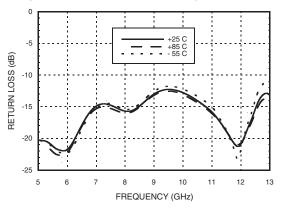


# ULTRA LOW PHASE NOISE AMPLIFIER MODULE, 7 - 11 GHz

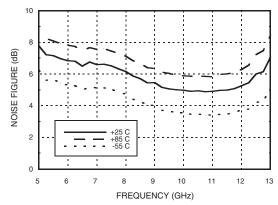
Gain vs. Temperature



#### **Output Return Loss vs. Temperature**



#### Noise Figure vs. Temperature



Information furnished by Analog Devices is believed to be accurate and reliable. However, no responsibility is assumed by Analog Devices for its use, nor for any infringements of patents or other rights of third parties that may result from its use. Specifications subject to change without notice. No license is granted by implication or otherwise under any patent or patent rights of Analog Devices. Trademarks and registered trademarks are the property of their respective owners.

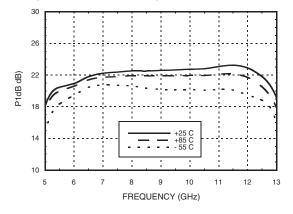
For price, delivery, and to place orders: Analog Devices, Inc., One Technology Way, P.O. Box 9106, Norwood, MA 02062-9106 Phone: 781-329-4700 • Order online at www.analog.com Application Support: Phone: 1-800-ANALOG-D 1



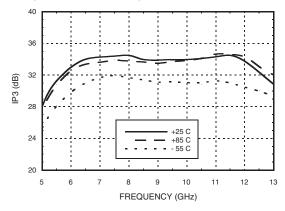
v00.1109



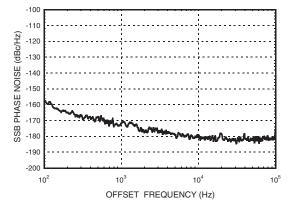
#### Output P1dB vs. Temperature



**Output IP3 vs. Temperature** 

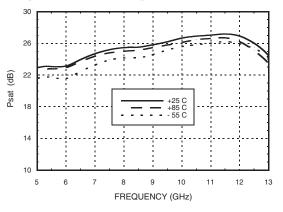


Phase Noise at Pout = P1dB @ 9 GHz

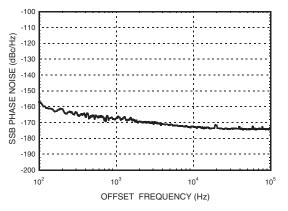


# ULTRA LOW PHASE NOISE AMPLIFIER MODULE, 7 - 11 GHz

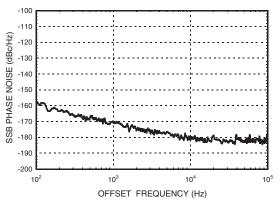
#### Output Psat vs. Temperature



#### Phase Noise at Pout = 10 dBm @ 9 GHz



#### Phase Noise at Pout = Psat @ 9 GHz



Information furnished by Analog Devices is believed to be accurate and reliable. However, no responsibility is assumed by Analog Devices for its use, nor for any infringements of patents or other rights of third parties that may result from its use. Specifications subject to change without notice. No license is granted by implication or otherwise under any patent or patent rights of Analog Devices. Trademarks and registered trademarks are the property of their respective owners.

For price, delivery, and to place orders: Analog Devices, Inc., One Technology Way, P.O. Box 9106, Norwood, MA 02062-9106 Phone: 781-329-4700 • Order online at www.analog.com Application Support: Phone: 1-800-ANALOG-D



## ULTRA LOW PHASE NOISE AMPLIFIER MODULE, 7 - 11 GHz



### Absolute Maximum Ratings

Bias Supply Voltage (V)	+8V
RF Input Power (RFIN)	+20 dBm
Continuous Pdiss (T = 85 °C)	2.88W
Storage Temperature	-65 to +150 °C
Operating Temperature	-55 to +85 °C
ESD Sensitivity (HBM)	Class 1A

v00.1109



ELECTROSTATIC SENSITIVE DEVICE OBSERVE HANDLING PRECAUTIONS

### **Pin Descriptions**

Pin Number	Function	Description	Interface Schematic
1	RFIN & RF Ground	RF input connector, coaxial female, field replaceable. This pin is AC coupled and matched to 50 Ohms.	
2	RFOUT & RF Ground	RF output connector, coaxial female, field replaceable. This pin is AC coupled and matched to 50 Ohms.	
3	Vdc	Power supply voltage for the amplifier.	Vdc
4	GND	Power supply ground.	



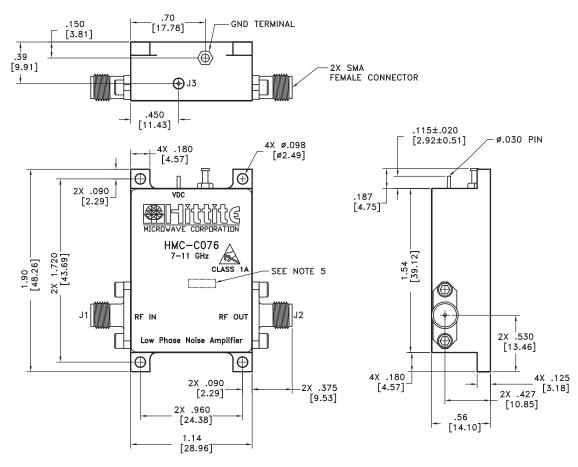
v00.1109



# ULTRA LOW PHASE NOISE AMPLIFIER MODULE, 7 - 11 GHz

#### **Outline Drawing**

1



#### Package Information

Package Type	C-16
Package Weight	107 gms <sup>[1]</sup>

[1] ±1 gms Tolerance

NOTES:

- 1. PACKAGE, LEADS, COVER MATERIAL: KOVAR™
- 2. FINISH: GOLD PLATE OVER NICKEL PLATE.
- 3. ALL DIMENSIONS ARE IN INCHES [MILLIMETERS].
- 4. TOLERANCES:
- 4.1 .XX = ±.02
- 4.2 .XXX = ±.010

5. MARK LOT NUMBER ON 0.080 X 0.250 LABEL WHERE SHOWN, WITH 0.030" MIN TEXT HEIGHT.

For price, delivery, and to place orders: Analog Devices, Inc., One Technology Way, P.O. Box 9106, Norwood, MA 02062-9106 Phone: 781-329-4700 • Order online at www.analog.com Application Support: Phone: 1-800-ANALOG-D



v00.1109



### ULTRA LOW PHASE NOISE AMPLIFIER MODULE, 7 - 11 GHz

ROHS V

Notes:

1

Information furnished by Analog Devices is believed to be accurate and reliable. However, no responsibility is assumed by Analog Devices for its use, nor for any infringements of patents or other rights of third parties that may result from its use. Specifications subject to change without notice. No license is granted by implication or otherwise under any patent or patent rights of Analog Devices. Trademarks and registered trademarks are the property of their respective owners.

For price, delivery, and to place orders: Analog Devices, Inc., One Technology Way, P.O. Box 9106, Norwood, MA 02062-9106 Phone: 781-329-4700 • Order online at www.analog.com Application Support: Phone: 1-800-ANALOG-D