#### MECH 6491 Engineering Metrology and Measurement Systems

Credits: 4

#### Introduction

#### Lecture 1

#### **Contact details**

- Instructor: Dr. <u>Siva</u>kumar Narayanswamy
- Office: EV Building
- Room: 004 –124
- Phone: 848-2424 (7923)
- Office Hours: \_ T \_ \_ \_ 16:30 –18:00
- e-mail: nrskumar@encs.concordia.ca

Course Web site: http://users.encs.concordia.ca/~nrskumar/

# **Mission of the course**

- Enables the students to learn the techniques and standard practices in metrology
- At the end of the lectures, one would be able to:
  - Have clear idea of challenges in metrology due increasing trend towards miniaturization
  - Understand many different metrological devices and principles and applicability of those devices
  - Understand the process and provide metrological solution for the betterment of part or process

\* The amount of acquired skills will be proportional to the capabilities, will and effort of the individuals

# **Outline of the Course**

Date	Week	Lecture Topics
May 3 <sup>rd</sup>	1	Need for Metrology – an overview
May 5 <sup>th</sup>	2	Linear and Geometric Tolerances
May 10 <sup>th</sup>	3	Methods in Surface Measurement
May 12 <sup>th</sup>	4	Fundamentals of Optical Metrology
May 17 <sup>th</sup>	5	Optical interferometry – theory and overview
May 19 <sup>th</sup>	6	Moiré and phase shifting interferometry
May 24 <sup>th</sup>	7	Speckle Interferometry and Holography
May 26 <sup>th</sup>	8	Light sources, detectors and imaging systems
May 31 <sup>st</sup>	9	Application to precision measurement and MEMS devices
June 2 <sup>nd</sup>	10	Special Topics – Nanometrology, Bio Metrology and
June 7 <sup>th</sup>	11	Special Topics – Interference spectroscopy and Review
June 9 <sup>th</sup>	12	Student Presentations
June 14 <sup>th</sup>	13	Student Presentations

# About the course

- Metrology is the science of measurement that deals with resolution, accuracy and repeatability
  - Lectures 2.5 hours each
  - 11 Lectures of all one is an introductory lecture
  - 1 Project due during the last week of classes
  - Final exam

# **Class logistics**

- 3 Continuous teaching hours
- Twice a week \_ T \_ J \_ 18:30 21:00
- 11 lectures + 2 Project Presentations
- Final exam scheduled by exam office

# **Text book and other reference**

#### TEXTBOOK

• There is no prescribed textbook for this course. Lecture notes available at the course webpage will be enough provided effort is done to research information from the references

#### **REFERENCES (not exhaustive)**

- Gary Cloud: Optical Methods of Engineering Analysis, Prentice Hall; 1998
- 2. Eugne Hecht: Optics, Addison-Wesley Pub
- Scarr: Metrology and Precision Engineering, Mc.Graw Hill, 1995.
- 4. Hariharan: Basics of Interferometry, Prentice-Hall, Ninth Edition, 1981.

# **The Assignment**

- There will be two assignments. The first one will have some problems to solve and some theory questions to answer and is due on the 24<sup>th</sup> of May.
- The second assignment is slightly different involving review of a journal paper (provided by the instructor).
- Review should be critical, detailed, and thorough extended abstract of strictly less than 500 words. Due on 9<sup>th</sup> of June.
- Proper Concordia guidelines of referencing to be followed. Plagiarism in any form is strictly prohibited penalized with 0 marks.
- Note: The marker is Vinodh Krishna. For questions regarding assignment/term test marks, contact c.vinodh1992@gmail.com

# **The Term Test**

- Term test will be held during lecture hours on the 24<sup>th</sup> of May.
- You need to bring pencil and calculator on that day
- SIDE 1 Exam will be multiple NAME (Lost, First, M.I.) • GENERAL PURPOSE - NCS<sup>®</sup> - ANSWER SHEET IMPORTANT MARKING INSTRUCTIONS ON SIDE 00 00 ۲ ۲ 00 6 ۲ ABCDE 1100000 00000 2100000 100000 choice. 000000 1200000 000000 200000 A 8 C D E A B C D E ABCDE 200000 000000 4000000 400000 ABCDE NODOOO 30 or so questions to 00000 A 8 C D F A B C D E A 8 C D F 0000000000 000000 A 8 C D F A B C D E A 8 C D F 100000 A B C D E 100000 700000 A B C D E be filled in 30 A B C D E 1800000 A B C D E A & C D E A B C D E A B C D E A B C D E A B C D E A B C D E minutes. 000 ABCDE 1000000 A 6 C D E ABCDE NODOOO A B C D E A B C D E 100000 A B C D F 1000000 A B C D E 100000 0000 A B C D E A B C D E A.B.C.D.E A 8 C D E The exam will be 000 0 0 • ABC06 A B C B E A B C D E A B C D E \*000000 IDENTIFICATION NUMBER SPECIAL CODES ABCDE ABCDE ABCDE 00000 KLMNOP M00000 DAY 400000 done on Scantron 1500000 ABCDE ABCDE CDE \$00000 **\$00000** A B C D E ABCDE 1000000 ABCDE **600000** 960000e A B C D E ABCDE 5700000 n000000 ABCDE 000000 \*/00000 sheets A B C D E ABCDE BO0000 00000 A B C D E A 5 C D F ABCDB \*\*\*\*\*\* 1100000

# **The Project**

- A team-work based project in the topics related to Metrology.
- Maximum 4 students per group. 20 groups in total. 10 minute presentation per group
- Literature review and theoretical work will be needed to complete the work.
- I need the list of group members by the end of next week.
- There will be a presentation for this project on the last 2 lecture days, 9<sup>th</sup> and 14<sup>th</sup> of June. Details will be available in the course website
- Note: All team members will receive same grade according to the results of the team work.

### **Final Test**

- The final test will be scheduled by the exam office. A number of multiple choice, short answer and comprehensive questions will require answer.
- Duration of the test: 3 hours.
- Write the final exam with confidence that you will do very well

# **Grading Scheme**

- Grade composition:
  - Assignment 20%
  - Term Test 10%
  - Project 20%
  - Final 50%
- To pass the course you have to
  - Pass the final
  - Submit your project and assignment Promptly

### **Content of the Lecture**

- History and Philosophy of measurement
- Economic benefits
- International trade
- Calibration and Traceability
- Current manufacturing trend
- Need for precision measurement

# What is Metrology?

# Metrology is the science of measurement,

embracing both experimental and theoretical determinations at any level of uncertainty in any field of science and technology

# Why is it important?

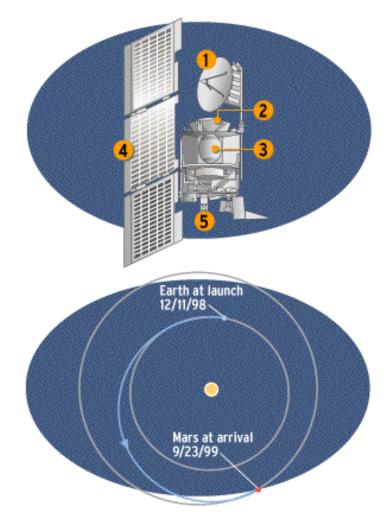
- When you can measure what you are speaking about, and express it in numbers, you know something about it;
- but when you cannot express it in numbers, your knowledge is of a meager and unsatisfactory kind.
- It may be the beginning of knowledge, but you have scarcely, in your thoughts, advanced to the stage of science.



#### Lord Kelvin

# Why is it important?

- Wrong or inaccurate measurements can lead to wrong decisions, that have serious consequences, costing money and even lives.
   Eg.. Metric mishap caused loss of NASA orbiter
- Failure convert English/US system made the probe travel 60 miles farther and it was lost. (125m USD in 1999 september)
- It is important to have reliable and accurate measurements which are agreed and accepted by the relevant authorities worldwide.
- Metrologists are therefore continuously involved in the development of new measurement techniques, instrumentation and procedures, to satisfy the ever-increasing demand for greater accuracy, and increased reliability.



# A bit of history

• One of the earliest records of precise measurement is from Egypt. The Egyptians studied the science of geometry to assist them in the construction of the Pyramids. It is believed that about 3000 years BC, the Egyptian unit of length came into being.




#### www.fairchild-controls.com/ methistory.html

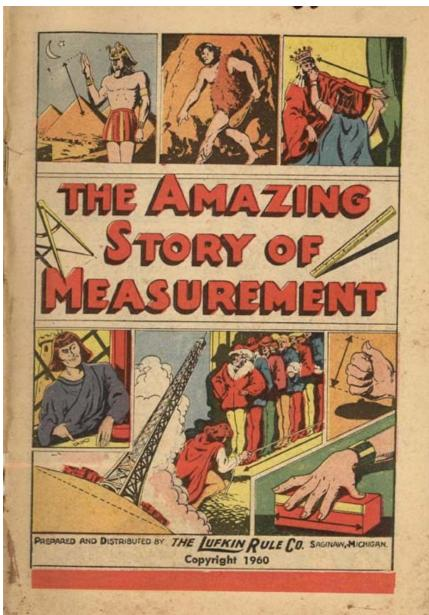
depts.washington.edu/ ctltstaf/cc/gallery.shtml

# A bit of history

The "Royal Egyptian Cubit" was decreed to be equal to the length of the forearm from the bent elbow to the tip of the extended middle finger of the hand of the Pharaoh or King ruling at that time

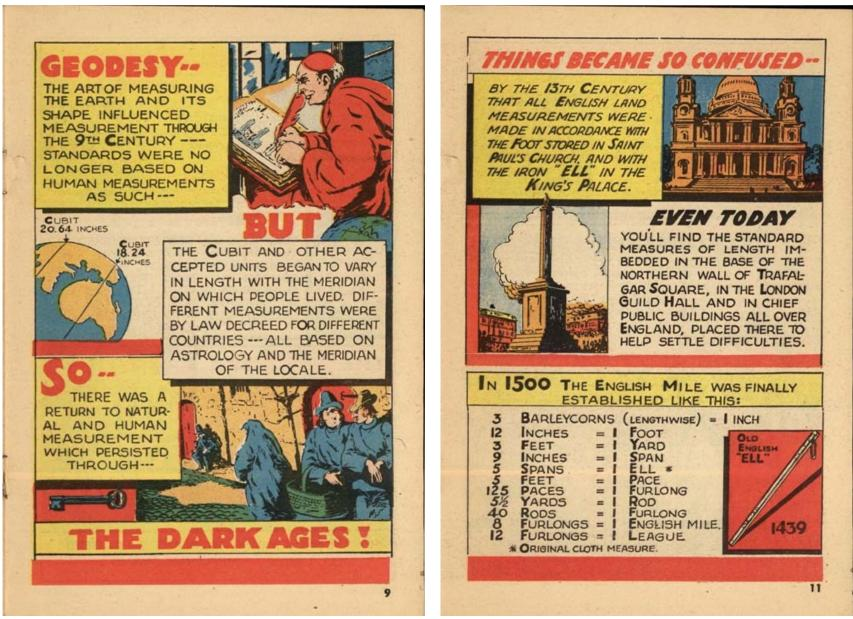



#### www.fairchild-controls.com/ methistory.html











# **History of Metrology**

- Although standardization has been a goal of social and economic advancement since very early times, only in 18th century that there was a unified measurement system
- The earliest systems of weights and measures were based on human morphology. Consequently, these units of measurement were not fixed; they varied from one town to another, from one occupation to another, and on the type of object to be measured
- This lack of a standardized system of measurements was a source of error and fraud in commercial and social transactions, putting a brake on international commerce and prevented the development of science as an international endeavor

# **Economic benefits of Metrology**

- Metrology is Value Added
- It is often erroneously stated that "metrology is not value added to the product" but, today it is becoming a key enabler in a number of areas
- Metrology is a check and a balance in the manufacturing process
- Metrology does provide an economic benefit
- It is often difficult to assess this economic benefit as it is often hidden and often forgotten

#### The \$B Wafer Industry

- process-control is based on measurements
- faulty measurements...
  - loss of control
  - form & function failure
  - loss of profits, wealth



*If it can't be repeatedly measured, then it is just an opinion.*" -DeVere Bobier

30 cm

U= 30 nm

- Measurement and measurement related operations are estimated to account for between 3% and 6% of the GDP of industrialized countries
- Other studies for developed countries find 15% of GDP is measurement-related
- Government investments in national metrology of developed countries vary between 20 and 70 ppm of GDP

- UK study (on behalf of NPL and DTI) find:
- Measurement in the UK delivers a significant impact on the economy of 0.8% of GDP, which equates to 5 000 million GBP
- Government budget of NPL is about 38 million GBP per annum

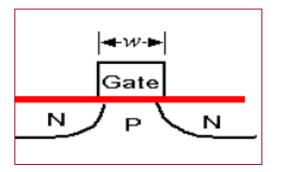


- NIST studies find that NIST investments lead to industry savings including:
- Lower transaction costs
- Lower regulatory compliance costs
- Energy conservation
- Increased product quality
- Enabling new markets
- NIST leverage factors, like benefit-cost-ratio varies from 3 to 110

- EU study demonstrates:
- IVD (in-vitro diagnostic) industry expects a larger market
- Automotive industry is extremely globalized and cannot do without international metrology infra-structure
- European Union relies largely on gas consumption, which is internationally traded (sold at volume compensated at 15°C)

# **Economic benefits of Metrology**

#### **Example: Semiconductor Manufacturing**



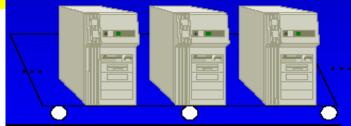
#### What's a Nanometer worth?

Faster microprocessors fetch higher prices
Narrower gate =>less capacitance => more speed
For 180nm gates, a 10nm improvement in CD control was estimated to an increase of \$100 market value per microprocessor

"Under these assumptions, the value of CD control for the 180 nm generation of microprocessors exceeds \$10 per nanometer."

C.P. Ausschnitt and M. E. Lagus, IBM Advanced Semiconductor Technology Center, Proc. SPIE Vol. 3332, p. 212 (1998).

**1999 Worldwide PC sales exceed 113 million units** (Source: International Data Corp.)

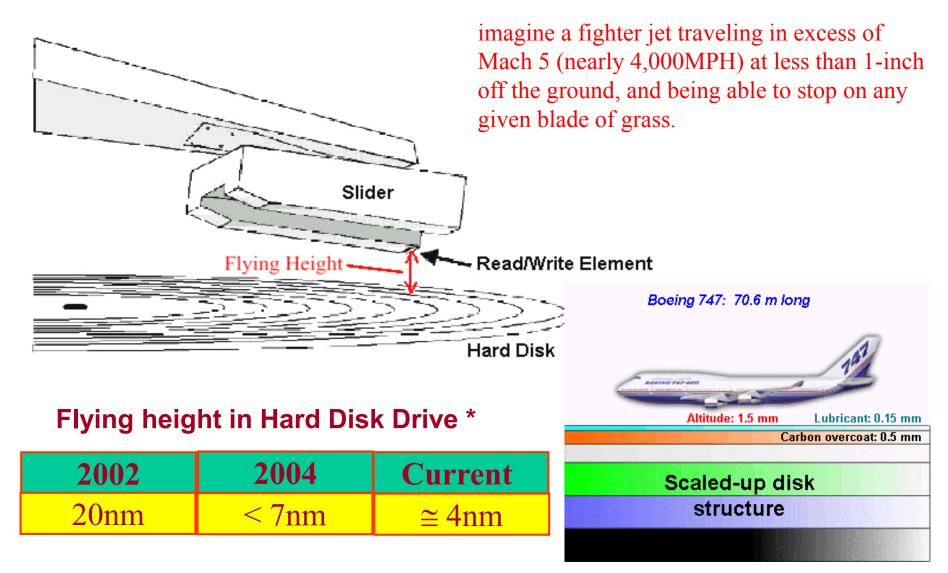


#### >10<sup>8</sup>units ×\$10/unit ≥\$1 billion/nm

It's a big industry, and small improvements yield big economic benefits....

Credit: John Villarrubia, NIST

# **Economic benefits of Metrology**



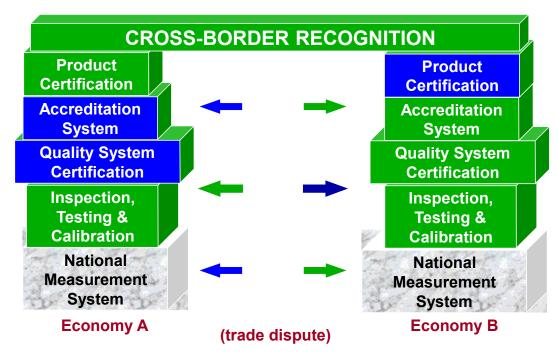
\* Centre for Magnetic Recording Research, University of California, San Diego

### **International Trade**

- Manufactured products
- Parts
- Services
- Have to fulfil
  - specifications
  - regulations
- Are delivered worldwide
- Therefore measurements have to be comparable (traceable)

# **International Trade**

- Is an essential and often hidden part of the technical infrastructure
- Underpins any large scale industrial revolution in history
- Underpins the conformance structure of any modern economy
- Confidence in results of measurements is a prerequisite to international trade\*



\* Intercomparison of scanning probe microscopes – Precision Engineering (26)

### **International Trade**

#### The importance of metrology to trade

Drivers

- Reliable, traceable, comparable measurements
- Taking away Technical Barriers to Trade
- Trade agreements, accreditation agreements and metrology agreements
- Once tested/measured, everywhere accepted


### **Accuracy and Precision**

- When we talk about traceability of measurement and comparison with other measurement methods, one need to know the difference between two basic aspects in measurement
  - ACCURACY
  - PRECISION

### **Accuracy and Precision**

Perhaps the easiest way to illustrate the difference between accuracy and precision is to use the analogy of a marksman, to whom the "truth" represents the bulls eye.

Accuracy the degree of conformity with a standard (the "truth"). Accuracy relates to the quality of a resul and is distinguished from precision, which relates to the quality of the operation by which the result is obtained. In *Figure*, the marksman has approached the "truth", although without great precision. It may be that the marksman will need to change the equipment or methodology used to obtain the result if a greater degree of precision is required, as he has reached the limitations associated with his equipment and methodology.

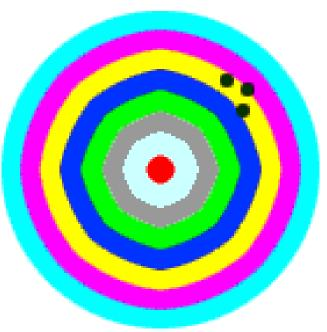


Accuracy

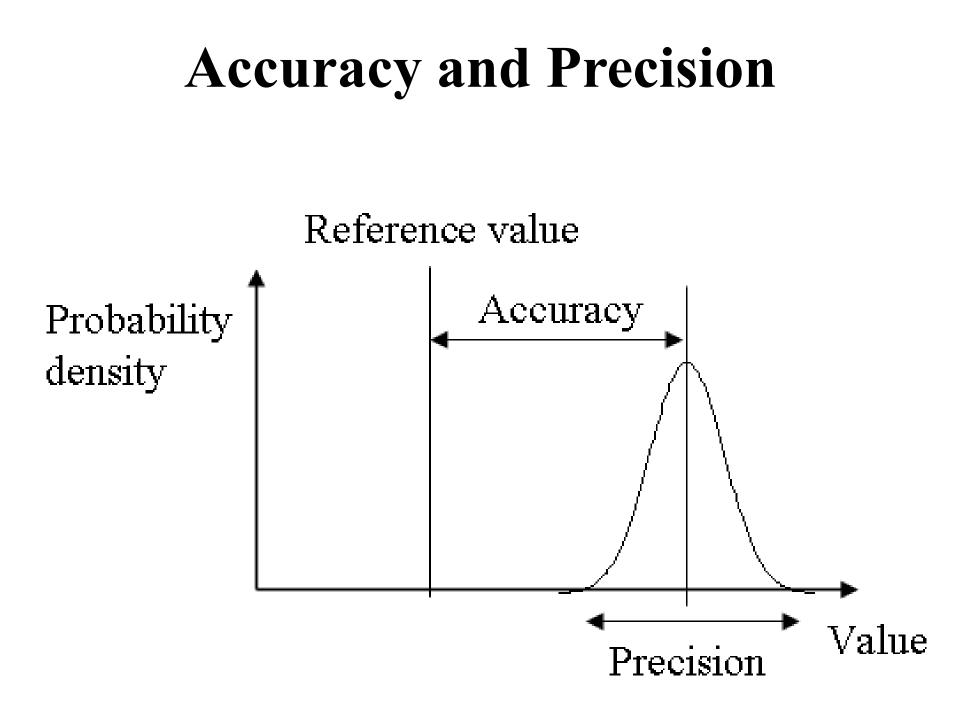
#### **Accuracy and Precision**

Precision : the degree of refinement in the performance of an operation, or the degree of perfection in the instruments and methods used to obtain a result. An indication of the uniformity or reproducibility of a result. Precision relates to the quality of an operation by which a result is obtained, and is distinguished from accuracy, which relates to the quality of the result. In Figure, the marksman has achieved a uniformity, although it is inaccurate. This uniformity may have been achieved by using a sighting scope, or some sort of stabilizing device.

Precision



With the knowledge gained by observation of the results, the marksman can apply a systematic adjustment (aim lower and to the left of his intended target, or have his equipment adjusted) to achieve more accurate results in addition to the precision that his methodology and equipment have already attained.



## **Accuracy and Precision - Example**

A metal rod about 4 inches long has been passed around to several groups of students. Each group is asked to measure the length of the rod. Each group has five students and each student independently measures the rod and records his or her result

Group	Student 1	Student 2	Student 3	Student 4	Student 5	Average
Group A	10.1	10.4	9.6	9.9	10.8	10.16
Group B	10.135	10.227	10.201	10.011	10.155	10.146
Group C	12.14	12.17	12.15	12.14	12.18	12.16
Group D	10.05	10.82	8.01	11.5	10.77	10.23
Group E	10	11	10	10	10	10.2

Which group is most accurate?

Which group has greatest error?

Which group is most precise?

Which group has most uncertainty

Unknown because true value is not known

Unknown because true value is not known

**C** because measurements are repeatable

**D** because maximum variation in results

## **Accuracy and Precision - Example**

We now receive a report from the machine shop where the rod was manufactured. This very reputable firm certifies the rod to be 4 inches long to the nearest thousandths of an inch. Answer the questions below given this new information

Group	Student 1	Student 2	Student 3	Student 4	Student 5	Average
Group A	10.1	10.4	9.6	9.9	10.8	10.16
Group B	10.135	10.227	10.201	10.011	10.155	10.146
Group C	12.14	12.17	12.15	12.14	12.18	12.16
Group D	10.05	10.82	8.01	11.5	10.77	10.23
Group E	10	11	10	10	10	10.2

Which group is least accurate?

Which group has smallest error?

Which group is least precise?

Which group has least uncertainty

- C because most away from true value
- A because average is close to true value
- **D** because maximum variation in results

C because measurements are repeatable

• The International Vocabulary of Basic and General Terms in Metrology (VIM)1 defines traceability as:

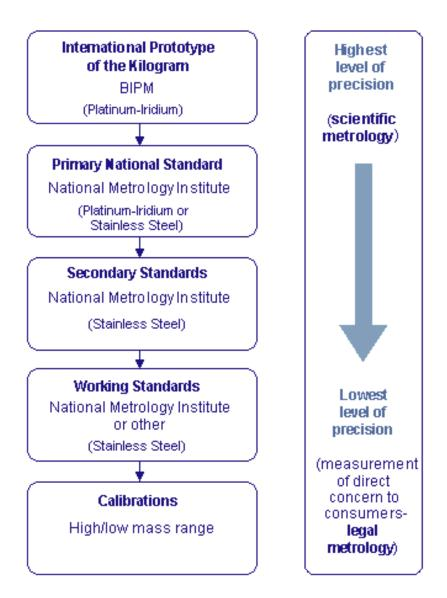
"property of the result of a measurement or the value of a standard whereby it can be related to stated references, usually national or international standards, through an unbroken chain of comparisons all having stated uncertainties."

- The first thing to notice is that only the result of a measurement or the value of a standard can be traceable.
- Measuring equipment cannot be traceable in and of itself.
- What is traceable about the equipment is the determination of its imperfections during calibration. What we mean when we talk about traceable equipment is that it is potentially able to produce traceable measuring results.

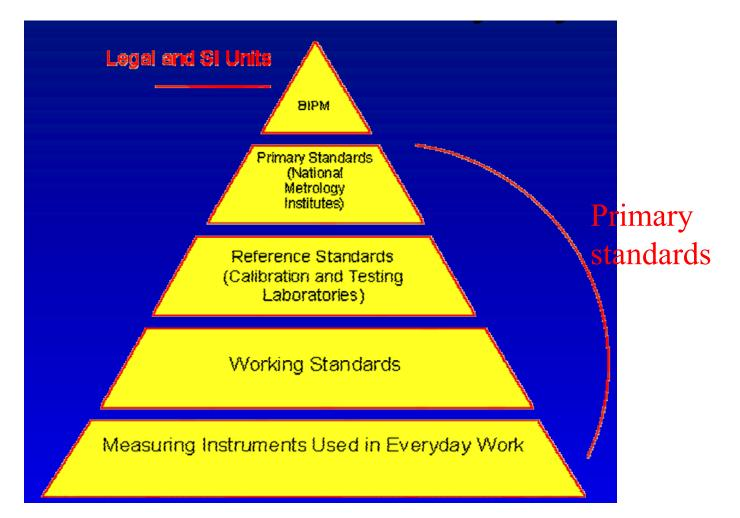
- A standard cannot be traceable, but the value assigned to it can. ISO/QS 9000 requires calibration (of inspection, measuring and test equipment) against certified equipment having a known valid relationship to internationally or nationally recognized standards.
- To understand this question, we need to look at the purpose of the traceability requirement.
- The customer requiring traceability wants some assurance that the measurements are "right".
- The only way to prove that measurements are right, is to prove that their uncertainty is low enough to allow the desired conclusions to be drawn from the results, such as whether or not a workpiece meets its specification.

#### **Traceability Chain**

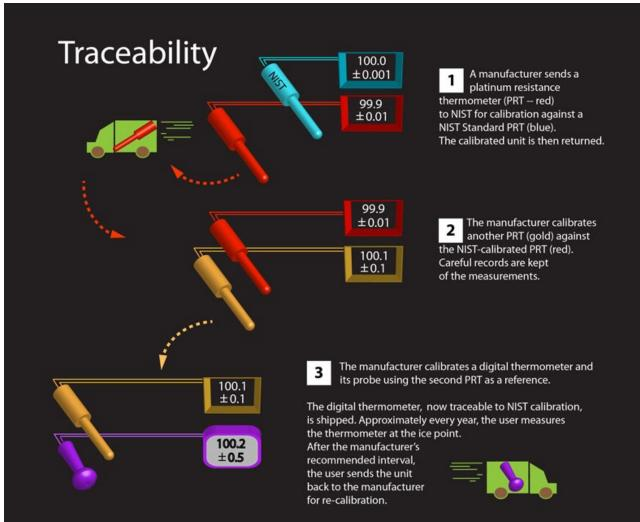
Schematic representation of the various types of standard that exist in a particular area of metrology, and how the level of precision will decrease along the chain of responsibility



#### Traceability Chain



#### Traceability Chain Example



Uncertainties of physical realizations of the base SI units

SI Base Unit	Physical Quantity	Uncertainty
candela	luminous intensity	1 x 10⁻⁴
mole	amount of substance	8 x 10 <sup>-8</sup>
kelvin	thermodynamic temperature	3 x 10⁻′
ampere	electric current	4 x 10 <sup>-8</sup>
kilogram	mass	1 x 10 <sup>-8</sup>
meter	length	1 x 10 <sup>-12</sup>
second	time interval	1.3 x 10 <sup>-15</sup>

- Traceability may therefore require calibration of several attributes of the measuring equipment and not all of them may be in the unit of what we are measuring. For example the uncertainty of a length measurement may be highly dependent on temperature and therefore the ability to measure temperature. Thus the traceability of the calibration of the temperature sensor becomes a significant part of the uncertainty for the length measurement.
- Using this logic, the information needed to prove that a measurement is traceable in the technical sense is:
- A list of the significant uncertainty contributors for the measurement.


- A list of the equipment (serial no. etc.) used in the measurement that adds significantly to the uncertainty.
- For each piece of equipment a reference to its traceability (Calibration scope, calibration source, calibration date and calibration id, e.g. certificate number).
- For each calibration source, evidence of its credibility, e.g. accreditation.
- The requirement of credibility of the calibration source is what recursively ensures that this information is available at each link in all the chains back to the national laboratory level.
- Accreditation is intended to provide this credibility. Accreditation is essentially a third party putting a seal of approval on the comparisons and the accompanying uncertainties that a calibration laboratory performs.

# The Machine Revolution 1800-1920 – the milli-inch (1 mil = 25 $\mu$ m)

- Mass production of firearms, sewing machines, automobiles, etc.
- Process: machining, stamping, casting, forging, etc.
- Essential requirement: accurately dimensioned, interchangeable machine parts.
- Enabled by widespread dissemination of accurate length scale (~1 mil) embodied as gauge blocks.
- Accuracy transferred to work piece by vernier calipers.

# The Machine Revolution 1800-1920 – the milli-inch (1 mil = 25 $\mu$ m)

- Before the War of 1812, interchangeable parts were unknown.
- · Dimensional metrology infrastructure was non existant.
- In 1813, the U.S. War Department let the first contract for guns with interchangeable parts to Connecticut manufacturer Simeon North.



Simeon North (1765-1852).



Flintlock Pistol by North Co., 1816

# The Machine Revolution 1800-1920 – the milli-inch (1 mil = 25 $\mu$ m)

• In 1851 the Vernier Caliper was developed by Joseph R. Brown of Providence R.I.



Joseph R. Brown (1810-1876)

- 1855 Precision Gear Cutting & Dividing Engine
- 1861 The Universal Milling Machine
- 1861 The Formed Tooth Gear Cutter
- 1868 Micrometer Caliper
- 1876 The Universal Grinding Machine
- 1880 The Automatic Screw Machine

# The Machine Revolution 1800-1920 – the milli-inch (1 mil = 25 $\mu$ m)

• In 1908, Henry Ford introduces Model T automobile.



Henry Ford, 1863-1947

- ~100 year lag between the development of inter-changeable parts and mass production.
- · Lag due to development of metrology infrastructure.

# The Semiconductor Revolution 1950-2010 – the micro-meter (1 $\mu$ m = 1000 nm)

- Mass production of semiconductor circuits.
- Process: planar multi-level lithographic processing.
- Essential requirement: accurately dimensioned and placed patterns.
- Enabled by widespread dissemination of accurate length scale (~0.1  $\mu$ m) embodied as laser interferometers.
- Accuracy transferred to work piece by optical or electron imaging.

## The Semiconductor Revolution 1950-2010 – the micro-meter (1 $\mu$ m = 1000 nm)

- 1920 Measuring Microscope (Leitz)
- 1944 The Electronic Gage

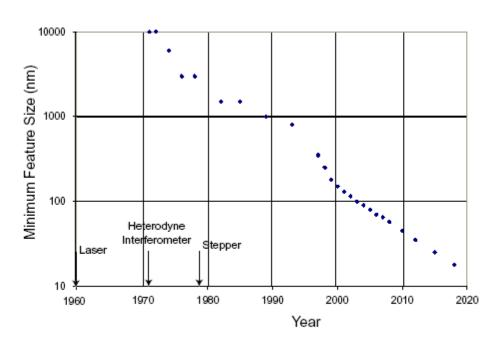




Robert Noyce (1927-1990)

- 1958 Integrated circuit invented by Jack Kilby and Robert Noyce
- 1960 Laser invented by T.H. Maiman at Hughes Laboratories.
- 1971 Intel introduces 4004 IC.
- 1971 Hewlett-Packard introduce heterodyne laser interferometer.
- 1978 First lithography stepper introduced by GCA.

## The Semiconductor Revolution 1950-2010 – the micro-meter (1 $\mu$ m = 1000 nm)



Moore's Law 1970-2020

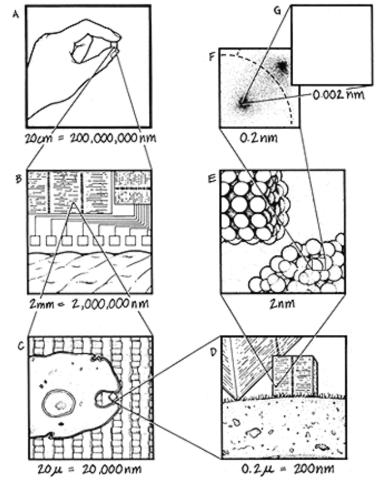
- Mechanical metrology carried IC industry until ~1980.
- Sub-micron features required metrology revolution (stepper stages).
- Time lag between invention of laser and use in IC metrology was 20 years.

# The Nanotechnology Revolution 2000-2050 – the nano-meter (nm)

- Mass production of nanosystems (electronic, mechanical, biological, etc.).
- Process: planar multi-level lithography; self assembly of nanoobjects (e.g., nanowires, nanocrystals).
- Essential requirement: accurately dimensioned and placed patterns and nano-objects.
- Enabled by widespread dissemination of accurate length scale (~1 nm) embodied as optical encoders.
- Accuracy transferred to work piece by optical, electron or atom imaging, nano-tip microscopes.

## The Nanotechnology Revolution 2000-2050 – the nano-meter (nm)

- (A) shows a hand holding a computer chip. This is shown magnified 100 times in (B). Another factor of 100 magnification (C) shows a living <u>cell</u> placed on the chip to show scale.
- Yet another factor of 100 magnification (D) shows two <u>nanocomputers</u> beside the cell. The smaller (shown as block) has roughly the same power as the chip seen in the first view; the larger (with only the corner visible) is as powerful as mid-1980s mainframe computer.
- Another factor of 100 magnification (E) shows an irregular protein from the cell on the lower right, and a cylindrical gear made by <u>molecular manufacturing</u> at top left.
- Taking a smaller factor of 10 jump, (F) shows two atoms in the protein, with electron clouds represented by stippling. A final factor of 100 magnification (G) reveals the nucleus of the atom as a tiny speck.



#### The Nanotechnology Revolution 2000-2050 – the nm



#### What started this revolution?

This possibility was first advanced by Richard Feynman in 1959 when he said: "<u>The principles of physics, as far as I can see, do</u> <u>not speak against the possibility of maneuvering things atom by</u> <u>atom</u>." His talk entitled "**There Is Plenty Room At the Bottom**" has become a classic milestone.

- proposed that tiny robots might be able to build chemical substances. He noted that they could be used to create nanomachines.
- pointed out that a new class of miniaturized instruments would be needed to manipulate and measure the properties of the small "nano" structures. In the 1980's these instruments were invented.
- The scanning tunneling microscope, atomic force microscope and the near-field microscopes provided the eyes and fingers required for nanostructure measurement and manipulation.

#### A visual imagery\*



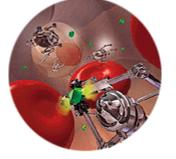
Bearing



A nanomachine swimming through a capillary attacks a fat deposit <sup>© Institute</sup> for Molecular Manufacturing 100 nm-scale manipulator arm estimated to contain about 4 million atoms




These miniature devices would roam between the red cells of the bloodstream, seeking out and destroving harmful viruses



Medical nanodevices could augment the immune system by finding and disabling unwanted bacteria and viruses.

\*www.zyvex.com/ nanotech/visuals.html

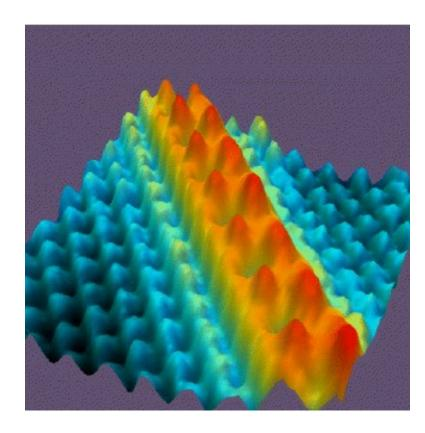


Success in moving atomsXenon on Nickel  $(110)^+$ 

**+IBM image gallery** 

## To put things in perspective

- Good metrology practice is more than just reading numbers from a data sheet.
- In order to measure a quantity accurately, it is necessary to fully study and understand the entire measurement process itself
- This may require multiple disciplines working closely together to achieve the final goal



## What are the Challenges?

- History teaches that metrology infrastructure essential for manufacturing.
- Metrology technology must be developed well before manufacturing can proceed.
- Current lithography and metrology infrastructure inadequate for non-IC nanotechnology.
- Funding for metrology technology (i.e., high resolution, low cost tools)
- Improved microscopes (higher resolution, lower noise & drift).
- Atoms beams? Electron holography? SW nanotubes? X-rays?
- Resolution standards in the nano-range.
- Improved substrate stages with accuracy in the sub-nanometer range