
Embest STDV730F Evaluation Board

- A Super-integrated Evaluation board for ST Microelectronic STR730FZ2T6

Microcontroller (STR730 series)

- RS232, CAN2.0, LCD, SPI, I2C, ADC, Jtag ...

- Plenty of software examples, all in source code



Embest STDV730F Evaluation Board

Description

The STR730F-Z2T6 is an ARM7TDMI Flash microcontrollers from <u>STMicroelectronics</u> with 256 Kbytes of flash, 16 Kbytes of RAM and powerful peripheral functions, including up 16-channel 10-bit ADC, 20 timers, 4xUARTs, 3xCANs, SPI, I2C, DMA, RTC, PWM, and 112 GPIO. It is of the STR730F family which are ideal for embedded applications requiring a compact yet powerful MCU, as well as versatile, scalable solutions such as user interfaces, factory automation systems and appliances and features a single 5V power supply particularly suited to industrial applications.

The STDV730F Board is a complete development platform based on high-performance STR730F-Z2T6 microcontroller. The board integrates a 2x16 LCD, LEDs, UART, CAN interface, buzzer, test buttons and Jtag interface to create a versatile stand-alone test platform. The board kit

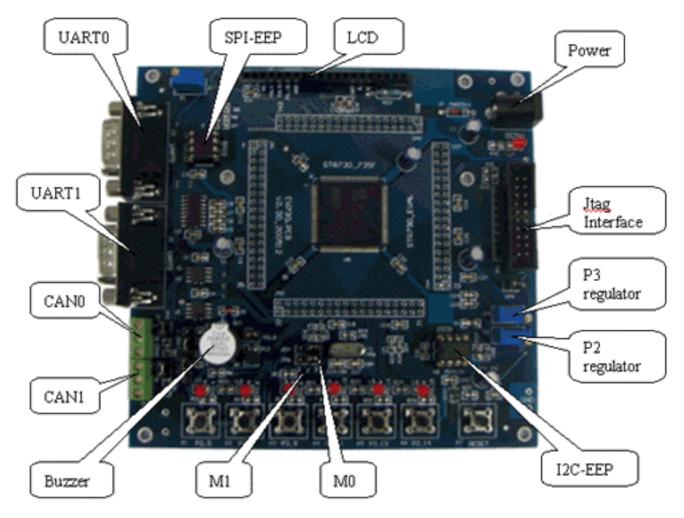
mbest Embest Info& Tech Co., LTD.

is provided with plenty of example programs and a suite of software tools to help you quickly startup your development and speed up your market time.

Hardware Specification

- Dimensions: 126x118mm
- Working temperature: -40~+85 Celsius
- Processor: STR730F-Z2T6 with embedded 256KBytes of flash and 16KBytes of RAM
- Power input: +5.0V/1A
- CAN2.0 communication interface with CAN driver-chip
- 4 RS232 ports (UART0 and UART2 can be interconnected to each other for RS232 communication experiment)
- 3 Serial Peripheral Interfaces (SPI)
- 2 II-C interfaces
- LCD interface (Supports 16x2 Character LCD or 128x64 Dot-matrix LCD)
- 7 LED indicator lights: one for power, others are general used
- 16 channel 10-bit ADC and 2 on-board regulators (ADC experiment)
- 1 buzzer (Jumper JP5 for enabling or disenabling the function)
- 1 Reset button
- 1 WAKE-UP button
- 5 general used buttons
- A standard 20-pin Debug-JTAG connector

Interfaces and Jumpers Introduction



Interfaces: List below the introduction of the main interfaces

ĺ	Interface	Name	Description
	J1 & J2	UART1 & UART0	Serial port 1 & 0
	J3 & J4	CAN1 & CAN0	CAN interface
	J5	LCD	LCD interface
ĺ	J6	DC5V	DC5V Power supply
	J7	JTAG	Jtag interface

Jumpers: List below the functions and settings of the main interfaces

Jumper	r Description Setting		Setting explanation		
JP5	Buzzer Enable	Short-circuit	Connected to enable buzzer to work		
JFS	Buzzei Eliable	Disconnection	Disable buzzer		
JP1	CAN matched	Short-circuit	Enable 120 CAN matched resistance		
JP2	Resistance	Disconnection	Disable CAN matched resistance		
JP3	CAN Speed	1,2 connected	Select low speed (Baud <= 250K)		

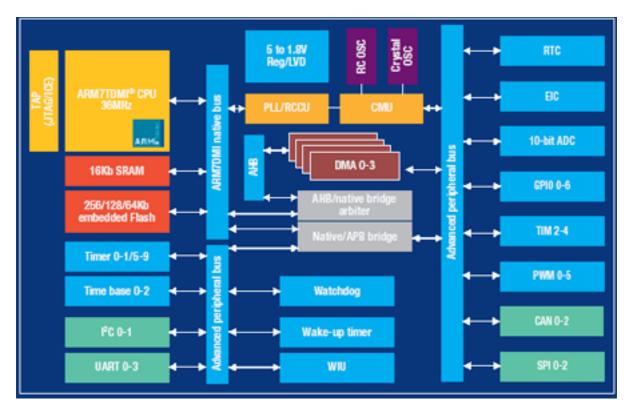
mbest Embest Info& Tech Co., LTD.

http://www.embedinfo.com

JP4	adjustment	2,3 connected Select high speed (Baud <= 1M)		
JP6	M1	Refer to Boot mode configuration		
JP7	M0			
JP8	JTRST Enable	Short-circuit	JTRST connects with RESET	
JPO		Disconnection	JTRST and RESET are independent	

Note: Generally, user use M0 and M1 to connect 2 and 3 when debugging, viz. M0M1=00.

STR730F Series Microcontroller Function Block Diagram



STR730F Series Device Summary

Feature	Flash Kbytes	RAM Kbytes	Serial Interface	Package	Supply Voltage	Special Features
STR731FV0	64	16	3xSPIs/ 2xI ² Cs/	TQFP100	4.5V to	3xCANs,16xDMAs,on-chip RC oscillator
STR736FV0	64	16	4xUARTs	TQFP100	5.5V	16xDMAs,on-chip RC oscillator
STR730FZ1	128	16		TQFP144/LFBGA144		3xCANs,16xDMAs,on-chip RC oscillator
STR731FV1	128	16		TQFP100		3xCANs,16xDMAs,on-chip RC oscillator

and the second second	Emboo	Info	9. Toch	Cal	TD
mbest	Embes	CTUII O	orieri	CO.,	LIU.

http://www.embedinfo.com

STR735FZ1	128	16	TQFP144/LFBGA144	16xDMAs,on-chip RC oscillator
STR736FV1	128	16	TQFP100	16xDMAs,on-chip RC oscillator
STR730FZ2	256	16	TQFP144/LFBGA144	3xCANs,16xDMAs,on-chip RC oscillator
STR731FV2	256	16	TQFP100	3xCANs,16xDMAs,on-chip RC oscillator
STR735FZ2	256	16	TQFP144/LFBGA144	16xDMAs,on-chip RC oscillator
STR736FV2	256	16	TQFP100	16xDMAs,on-chip RC oscillator

Software Examples

Embest Provides plenty of software examples for this STDV730F evaluation board, all in source code. The structure of the directory is as below:

Directory	Content		
ADS	All source codes under ADS environment		
ADC	ADC test program		
- COMMON	Common file including driver modules of main peripheral equipments		
—str73x	Driver modules of STR73x on-chip peripherals		
— Flash	Flash burning test program		
I I I I I I I I I I I I I I I I I I I	I2C test program		
— Key	Key test program		
LCD test program			
— LED	LED test program		
PRCCU LPWFI and HALT modes and wake-up test pro			
PWM test program			
— BSPI	BSPI test program		
— Timer	Timer test program		
— UART	UART test program		
— WIU	USB test program		
WUT	WUT test program		
EIC	EIC test program		
I - TB	TB test program		
- CMU	CMU test program		

mbest Embest Info& Tech Co., LTD.

— DMA	DMA test program			
RTC	RTC test program			
— uCOS-II	uCOS-II test program			
L_WDG	Watchdog timer test program			
EmbestIDE	Program source code under Embest IDE environment (structure of sub-directories similar to			
	that under ADS environment)			

Order Information

Order No.	EBD5			
Item	Embest STDV730F Evaluation Board			
CD-ROM	• software examples			
	• user manual			
	• circuit schematic drawing			
	• Datasheet			
Development	• Embest IDE for ARM (IDE, editor, GNU ARM Compiler and Linker,			
Tools	debugger), demo version. With a Jtag cable connecting evaluation board to			
	host PC via parallel port.			
Others	• 16 x 2 LCD			
	• Serial cable			
	• DC5V/1000mA Power Adapter			
Option ToolsEmbest IDE for ARM Development Tools Suite I or II, III, include:				
	• IDE, editor, GNU ARM Compiler and Linker, debugger, full registered			
	version			
	• <u>Embest PowerICE</u> or <u>Embest Emulator</u> , <u>Embest UnetICE</u>			
	• Embest Flash Programmer			



Embest Info&Tech Co., LTD.

Room 509, Luohu Science&Technology Building, #85 Taining Rd., Shenzhen, Guangdong, China 518020 Tel: +86-755-25635656/25636285 Fax: +86-755-25616057 Email: <u>market@embedinfo.com</u> <u>http://www.embedinfo.com</u> <u>http://www.armkits.com</u>