Agilent M9211A

PXI-H UWB IF Digitizer

10-bit, 4 GS/s, 3 GHz



Data Sheet



Challenge the Boundaries

Agilent Modular Products





OVERVIEW

Introduction

Agilent Technologies M9211A is the fastest and widest analog bandwidth 10-bit digitizer, making it ideal for Automated Test Equipment (ATE) in Aerospace & Defense applications such as Radar Test or any application requiring wideband signal capture.

Product Description

The M9211A is a one-slot 3U PXI Hybrid single-channel Ultra-wideband IF Digitizer able to capture signals at frequencies up to 3 GHz and running at up to 4 GS/s, significantly reducing data acquisition and testing times. The M9211A comes with on-board memory of up to 512 MSamples.

The M9211A allows multi-module synchronization thanks to the auto-synchronous bus system able to reach picoseconds-level accuracy between multiple channels.

Applications

- · Aerospace and Defense
- Radar
- · Ultra-Wideband signal capture



Features

- Up to 4 GS/s real-time sampling rate
- · 3 GHz instantaneous analog bandwidth
- · 10-bit resolution
- · DC coupled input
- 50 Ω input impedance
- 1 V full scale range (+4 dBm in 50 Ω)
- · Variable input voltage offset
- · 512 MSamples memory
- Auto-synchronous bus system with picoseconds-level accuracy for multi-module synchronization
- · PXI Hybrid backplane for PXIe chassis compatibility
- · IVI-C, IVI-COM and LabVIEW drivers

Customer values

- Fastest IF Digitizer
- · Widest bandwidth IF Digitizer to measure the fastest signals
- · Large on-board memory
- Multiple programmatic interfaces enable easy integration into existing test environments
- Software support for easy integration
- · Reduced development time

EASY SETUP ... TEST ... AND MAINTENANCE

Hardware platform

Compliance

The M9211A is PXI compliant, using either a cPCI (J1/J2), PXI-1 or PXIe Hybrid slot. Designed to benefit from fast data interfaces, the products can be integrated with other test and automation modules in cPCI, PXI, and PXIe chassis (hybrid slots). The PXI format offers high performance in a small, rugged package. It is an ideal deployment platform for many automated test systems. A wide array of complementary PXI products are currently available. Products include multimeters, waveform generators, local oscillators, digitizers, downconverters and switch multiplexers.

Software platform

10 Libraries

Agilent IO Libraries Suite offers FAST and EASY connection to instruments and the newest version extends that capability to include modular instruments.

The Agilent IO Libraries Suite helps you by displaying ALL of the modules in your system, whether they are PXI, PXIe, or AXIe. From here you can view information about the installed software or launch the modules' soft front panel directly from Agilent Connection Expert.

In addition, the Agilent Connection Expert (ACE) offers an easy way to find the correct driver for your instrument.

Drivers

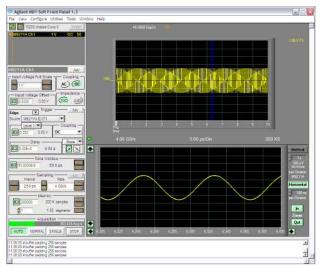
The M9211A Ultra-Wideband IF Digitizer is supplied with a comprehensive portfolio of module drivers, documentation, examples, and software tools to help you quickly develop test systems with your software platform of choice. The module comes with IVI-COM, IVI-C, LabVIEW and MATLAB software drivers that work in the most popular T&M development environments including, LabVIEW and LabWindows/CVI from National Instruments, MATLAB from The MathWorks, Microsoft C/ C++, C#, and VB.NET.

Easy software integration

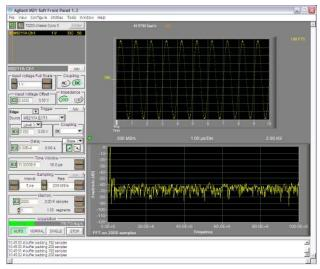
To help you get started and complete complex tasks quickly, the module software support provides context sensitive help, complete documentation and code examples that allow a quick module set up and basic acquisition functionalities. These code examples can be easily modified, so that the card can be quickly integrated into a test system. Included are application code examples for LabVIEW, LabWindows/CVI, Visual Studio C, C++, and C#, Visual Basic, and MATLAB.

Software applications

In addition, the M9211A includes Agilent MD1, a soft front panel (SFP) graphical interface. This simple software application can be used to control, verify the functionality and explore the capabilities of the Agilent digitizers. The MD1 SFP provides different measurement and display capabilities, one being a real-time FFT plot of the acquired signal.



The Agilent MD1 soft front panel software has two main windows, the acquisition parameters to control the instrument and the acquired waveform display.



MD1 acquired signal FFT display.

Figure 1. MD1 soft front panel

Calibration intervals

The M9211A is factory calibrated and shipped with a calibration certificate.

Calibration is recommended every year in order to verify product performance.

TECHNICAL SPECIFICATIONS AND CHARACTERISTICS

Analog Input (INPUT SMA connector)	
Number of channels	1 (one)
Impedance	50 Ω ± 2%
Coupling	DC
Full scale (FS) range	1 V
Maximum input voltage	± 2 V DC (continuous without damage)
DC accuracy	± 2% FS (± 1%, typical)
Offset range	± 0.5 V (typical)
Offset accuracy	± 1% FS
-3 dB Bandwidth (no filters)	> 3 GHz
Overshoot/Undershoot	10% (typical)
Spurious-Free Dynamic Range (SFDR) ¹	
@ 10 MHz	46 dB (52 dB, typical)
@ 99 MHz	44 dB <i>(50 dB, typical)</i>
@ 410 MHz	34 dB (40 dB, typical)
@ 950 MHz	30 dB (36 dB, typical)
Total Harmonic Distortion (THD) ¹	
@ 10 MHz	–50 dB <i>(–54 dB, typical)</i>
@ 99 MHz	–47 dB (<i>–52 dB, typical</i>)
@ 410 MHz	-37 dB (-48 dB, typical)
@ 910 MHz	–37 dB (<i>–44 dB, typical</i>)
Digital Conversion	
Resolution	10 bits
Acquisition memory	512 kpoints (standard) 64 Mpoints (M06 option) 512 Mpoints (M51 option)
Sample clock sources	Internal or external
Internal clock source	Internal or external reference
Real-time sampling rates	4 GS/s and 10 MS/s to 2 GS/s in 1, 2, 2.5, 5 sequence
Sampling jitter (internal reference)	1.2 ps RMS (nominal)
Clock accuracy	± 2 ppm
External clock source (CLK IN MMCX connector)	
Impedance	50 Ω ± 2% (typical)
Modes	Continuous
Frequency range	200 MHz to 2 GHz (nominal)
Amplitude	> 500 mV peak-peak (nominal)
Maximum overload protection	± 5 V DC (continuous without damage)
External Reference clock (CLK IN MMCX connector)	
Frequency range	10 MHz ± 0.3% (nominal)
Amplitude	> 500 mV peak-peak (nominal)
Maximum overload protection	± 5 V DC (continuous without damage)
Acquisition modes	Single shot Sequence (up to 1000 segments in standard configuration, 16000 with M06 option and 125000 with M51 option)
Intersegment dead time	350 ns typical in standard configuration 1.8 us typical with M06 and M51 options

^{1.} Measured at 4 GS/s for an input signal amplitude of 80% FS. Includes the 2nd through the 5th harmonics. Standard memory.

TECHNICAL SPECIFICATIONS AND CHARACTERISTICS, CONTINUED

Trigger					
Trigger modes		Edge (positive and negative), Window (In/Out), HF (divide by 4), logic			
Trigger sources		External (TRIGGER IN), PXI Star Trigger			
External trigger (T	RIGGER IN SMA cor	nnector)			
Coupling		DC, AC LF reject (50 Hz cutoff) and HF reject (50 kHz cutoff)			
Impeda	ance			$50 \Omega \pm 2\%$	6 (typical)
Level r	ange			± 0.5 V (n	ominal)
Maxim	um overload protect	tion		± 5 V DC (continuous without damage)	
Freque	ncy range			DC to 1 GHz for Edge, Window or Pattern trigger modes DC to 2 GHz in HF mode	
Amplit	ude range			> 15% FS	
Trigger time resolu	ıtion			15 ps <i>(noi</i>	minal)
Control IO (I	/0 A and $I/0$	B MMCX co	nnectors)		
Functions				Input:	Trigger enable input
				Output:	10 MHz reference clock Acquisition skipping to next segment Acquisition active Trigger is armed
Signal levels				TTL and C	SMOS compatible (3.3 V)
Trigger outp	ut (TRG OUT	MMCX conne	ector)		
Level offset				± 2.5 V (n	o load) <i>(nominal)</i>
Amplitude				± 0.8 V (no load), 15 mA maximum	
Rise/fall time		2.5 ns (typical)			
Environment	tal and Physic	cal ¹			
Temperature range	Э	Operating		0 °C to 40	
		Non-operating		–40 °C to	
Relative humidity					ed at 95%, +40 °C (non-condensing)
Required airflow				> 2 m/s ii	
Safety					with EN61010-1
EMC				IEC/ENCISPR FAS/NZICES/NThis ISM	with European EMC Directive 2004/108/EC 61326-1 or IEC/EN 61326-2-1 Pub 11 Group 1, class A S CISPR 11 MB-001 device complies with Canadian ICES-001. eil ISM est conforme a la norme NMB-001 du Canada.
Warm-up time				15 minute	es, max
Power dissipation					
+3.3 V	+5 V	+12 V	–12 V	Total pow	rer
3.9 A <i>(nominal)</i> (6.8 A ²)	4.0 A (nominal)	0.12 A (nominal)	15 mA (nominal)	35 W <i>(noi</i> (44 W ²)	ninal)
Dimensions				 Chassis 	ot PXI/CompactPCI standard slot compatibility: cPCI(J1), PXI-1, PXIe Hybrid nel complies with IEEE1101.10 certification and compliance
Weight				0.8 lb/ 0.4	ł kg

Samples of this product have been type tested in accordance with the Agilent Environmental Test Manual and verified to be robust against the environmental stresses of Storage, Transportation and End-use; those stresses include but are not limited to temperature, humidity, shock, vibration, altitude and power line conditions. Test Methods are aligned with IEC 60068-2 and levels are similar to MIL-PRF-28800F Class 3.

With M06 and M61 options.

CONFIGURATION

Hardware

Model ¹	Description
M9211A	PXI-H high-speed UWB IF Digitizer: 10-bit, 4 GS/s, 3 GHz
M9211A-M06	Memory, 64 Msample acquisition
M9211A-M51	Memory, 512 Msample acquisition

For the M9211A to work properly, at least one PXI chassis and one PXI controller type must be available.

Accessories

Model Description	
Software and product information on CD (i	ncluded)
U1093A-AS5 AS bus 2 connect	tor

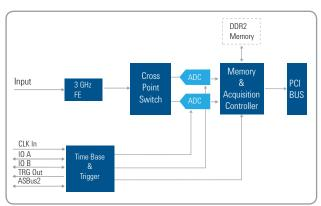


Figure 2: Simplified block diagram of the M9211A PXI-H UWB Digitizer.

Related products

Model	Description
M9302A	PXI Local Oscillator: 3 GHz to 10 GHz
M9361A	PXI Downconverter: 2.75 GHz to 26.5 GHz
M9360A	PXI Attenuator/Preselector: 100 kHz to 26.5 GHz
M9202A	PXIe IF Digitizer: 12-bit, 1 GHz
M9210A	PXI-H Digitizing Scope: 10-bit, 2-4 GS/s
M9018A	18-slot PXIe Chassis
M9021A	PCIe Cable Interface

Software

Model	Description
Supported operating systems	Microsoft Windows XP (32-bit), Microsoft Windows Vista (32/64-bit), Microsoft Windows 7 (32/64-bit)
Standard compliant drivers	IVI-COM, IVI-C, LabVIEW, MATLAB
Supported application development environments (ADE)	VisualStudio (VB.NET, C#, C/C++), LabVIEW, VEE, LabWindows/CVI, MATLAB
Agilent IO Libraries	Includes: VISA Libraries, Agilent Connection Expert, IO Monitor

Operating Systems	Windows XP, Service Pack 3 or later (32-bit)	Windows Vista, SP1 and SP2 (32-bit and 64-bit), Business, Ultimate, Enterprise, Home Basic, and Home Premium	Windows 7 (32-bit and 64-bit) Starter, Home Basic, Home Premium, Professional, Ultimate, and Enterprise
Processor speed	600 MHz or higher required 800 MHz recommended	1 GHz 32-bit (x86), 1 GHz 64-bit (x64), no support for Itanium 64	1 GHz 32-bit (x86), 1 GHz 64-bit (x64), no support for Itanium 64
Available	256 MB minimum	1 GB minimum	1 GB minimum
Memory	(1 GB or greater recommended)		
Available Disk Space	1.5 GB available hard disk space, includes: 1 GB available for Microsoft .NET Framework 3.5 SP ¹ 100 MB for Agilent IO Libraries Suite	1.5 GB available hard disk space, includes: 1 GB available for Microsoft .NET Framework 3.5 SP ¹ 100 MB for Agilent IO Libraries Suite	1.5 GB available hard disk space, includes: 1 GB available for Microsoft .NET Framework 3.5 SP ¹ 100 MB for Agilent IO Libraries Suite
Video	Super VGA (800x600) 256 colors or more	Support for DirectX 9 graphics with 128 MB graphics memory recommended (Super VGA graphics is supported)	Support for DirectX 9 graphics with 128 MB graphics memory recommended (Super VGA graphics is supported)
Browser	Microsoft Internet Explorer 6.0 or greater	Microsoft Internet Explorer 7 or greater	Microsoft Internet Explorer 7 or

^{1.} NET Framework Runtime Components are installed by default with Windows Vista and Windows 7. Therefore, you may not need this amount of available disk space.



ORDERING

Model ¹	Description
M9211A	PXI-H high-speed UWB IF Digitizer: 10-bit, 4 GS/s, 3 GHz
M9211A-M06	Memory, 64 Msample acquisition
M9211A-M51	Memory, 512 Msample acquisition

For the M9211A to work properly, at least one PXI chassis and one PXI controller type must be available.

WARRANTY AND CALIBRATION

Advantage	Services: Calibration and Warranty	
Agilent Advantage Services is committed to your success throughout your equipment's lifetime.		
Included	3-year warranty (return to Agilent), standard	
R-51B-001-5Z	5-year return to Agilent warranty assurance plan	

Definitions for specifications

Specifications describe the warranted performance of calibrated instruments that have been stored for a minimum of 2 hours within the operating temperature range of 0 to 40 °C, unless otherwise stated, and after a 45 minute warm-up period. Data represented in this document are specifications unless otherwise noted.

Characteristics describe product performance that is useful in the application of the product, but that is not covered by the product warranty. Characteristics are often referred to as Typical or Nominal values.

- **Typical** describes characteristic performance, which 80% of instruments will meet when operated over a 20 to 30 °C temperature range. Typical performance is not warranted.
- Nominal describes representative performance that is useful in the application of the product when operated over a 20 to 30 °C temperature range. Nominal performance is not warranted.

Note: All graphs contain measured data from several units at room temperature unless otherwise noted.



The Modular Tangram

The four-sided geometric symbol that appears in this document is called a tangram. The goal of this seven-piece puzzle is to create identifiable shapes—from simple to complex. As with a tangram, the possibilities may seem infinite as you begin to create a new test system. With a set of clearly defined elements—hardware, software—Agilent can help you create the system you need, from simple to complex.

Challenge the Boundaries

Agilent Modular Products

PXI

www.pxisa.org



myAgilent www.agilent.com/find/myagilent



Three-Year Warranty www.agilent.com/find/ThreeYearWarranty



Agilent Advantage Services www.agilent.com/find/AdvantageServices



www.agilent.com/quality

PICMG and the PICMG logo, CompactPCI and the CompactPCI logo, AdvancedTCA and the AdvancedTCA logo are US registered trademarks of the PCI Industrial Computers Manufacturers Group, "PCIe" and "PCI EXPRESS" are registered trademarks and/or service marks of PCI-SIG.

www.agilent.com www.agilent.com/find/modular www.agilent.com/find/m9211a

For more information on Agilent Technologies' products, applications or services, please contact your local Agilent office. The complete list is available at: www.agilent.com/find/contactus

Americas

Canada	(877) 894 4414
Brazil	(11) 4197 3600
Mexico	01800 5064 800
United States	(800) 829 4444
Acia Pacific	(000) 023 4444

Asia Pacific

Australia	1 800 629 485
China	800 810 0189
Hong Kong	800 938 693
India	1 800 112 929
Japan	0120 (421) 345
Korea	080 769 0800
Malaysia	1 800 888 848
Singapore	1 800 375 8100
Taiwan	0800 047 866
Other AP Countries	(65) 375 8100

Europe & Middle East

Belgium	32 (0) 2 404 93 40
Denmark	45 45 80 12 15
Finland	358 (0) 10 855 2100
France	0825 010 700*
	*0.125 €/minute
Germany	49 (0) 7031 464 6333
Ireland	1890 924 204
Israel	972-3-9288-504/544
Italy	39 02 92 60 8484
Netherlands	31 (0) 20 547 2111
Spain	34 (91) 631 3300
Sweden	0200-88 22 55
United Kingdom	44 (0) 118 927 6201

For other unlisted countries: www.agilent.com/find/contactus (BP-10-02-13)

Product specifications and descriptions in this document subject to change without notice.

© Agilent Technologies, Inc. 2010-2013 Published in USA, November 30, 2013 5990-6463EN

