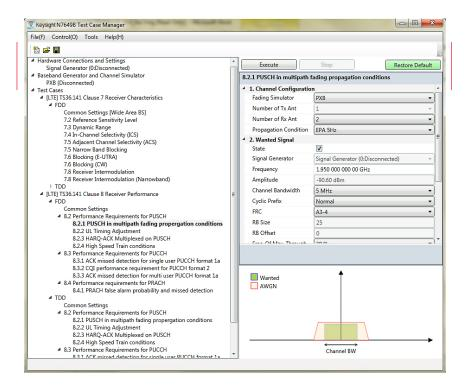
Keysight Technologies Test Case Manager N7649B

Technical Overview





Overview

- Predefined standard-based conformance test setups save time and give you confidence that your measurements are standard-compliant
- Generate wanted and interference signals using single or multiple signal generators with ease
- SCPI command list expedites test automation
- Accelerate the signal creation process with an intuitive user interface
- Supports LTE eNB receiver test for FDD and TDD
- Supports W-CDMA BTS receiver characteristics testing

Simplified Conformance Test Configuration

Keysight Technologies, Inc. Test Case Manager is software that provides a simple and easy-to-use user interface and works with the Keysight Signal Studio software to perform standard-required conformance tests. Test Case Manager (TCM) reduces the time you spend on configuration by creating signals compliant with the conformance test requirements and automatically setting up the signal generators.

Simple user interface

TCM lists the test cases in the left pane of the user interface, as shown in Figure 1. By clicking on one of the test cases, you can bring up properties with modifiable parameters in the right pane. It lists a minimum set of parameters to modify. Based on the chosen parameters, TCM automatically configures the rest of the parameters according to the standard requirements, reducing ambiguity and operating errors.

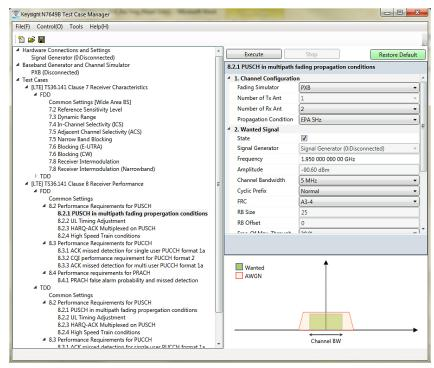


Figure 1. Test Case Manager main window.

Controls multiple instruments

Some tests require the use of multiple instruments, such as when it is necessary to generate both wanted and interferer signals, making operation of the instruments more complicated. With TCM, controlling multiple instruments is very easy. You can register multiple instruments in the connection list and give them unique names that can be easily identified. You can quickly alternate control of the different instruments by using the drop down menu. Configured instrument lists are stored in a setup file and can be recalled when needed.

SCPI log

TCM logs all of the SCPI commands it uses to control the signal generators and generated waveforms are stored in the local folder. The SCPI log and generated waveform files can also be used to automate test without using Test Case Manager.

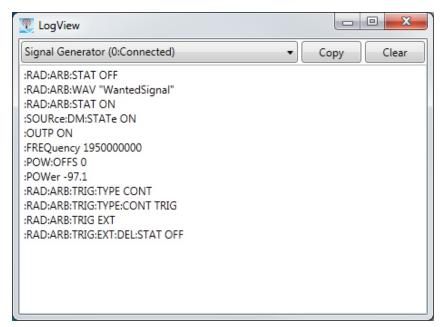
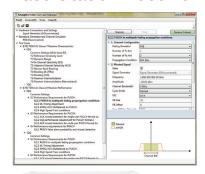


Figure 2. SCPI Log viewer provides useful information to help automate conformance tests.

Base Station Receiver Test



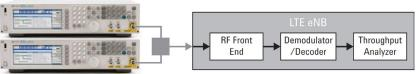


Figure 3. Typical Base Station receiver characteristics test configuration using Test Case Manager with Option ETP, FTP and X-series signal generators.

To perform receiver conformance tests, simply select one of the test cases listed on the left side of the window and specify a few sets of minimum required parameters, such as wanted frequency or system channel bandwidth. The rest of the parameters are automatically determined according to the 3GPP standard.

TCM uses Signal Studio to generate standard compliant waveforms based on a specified parameter. It then downloads the waveforms and configures one or more signal generator settings such as amplitude or frequency, based on the standard requirements. You can define all necessary settings required to perform complex receiver characteristics tests and more complex configurations with fading, MIMO, and closed-loop HARQ for clause 8 performance tests using Test Case Manager, thereby significantly simplifying tasks.

LTE FDD and TDD eNB receiver test (Option ETP)

TCM supports LTE base station (eNB) receiver test cases that are defined in TS36.141 clause 7 "Receiver Characteristics" and clause 8 "Performance Requirements".

Supported test cases

The following test cases are supported:

The following test cases are supported according to TS 36.141 V 09.11.0 (2012-09) for clause 7 and TS 36.141 V 10.12.0 (2013-09) for clause 8:			
7.2	Reference Sensitivity Level	8.2.1	PUSCH in multipath fading propagation conditions
7.3	Dynamic Range	8.2.2	UL timing adjustment
7.4	In-Channel Selectivity (ICS)	8.2.3	HARQ-ACK multiplexed on PUSCH
7.5	Adjacent Channel Selectivity (ACS)	8.2.4	High-Speed Train conditions
7.5	Narrow Band Blocking	8.3.1	ACK missed detection for single user PUCCH format 1a
7.6	Blocking (E-UTRA Interferer)	8.3.2	CQI missed detection for PUCCH format 2
7.6	Blocking (CW Interferer)	8.3.3	ACK missed detection for multi user PUCCH format 1a
7.8	Receiver Intermodulation	8.4.1	PRACH false alarm probability and missed detection
7.8	Receiver Intermodulation (Narrowband)		

Test Case Manager supports both FDD and TDD duplex modes of LTE. You can switch between the duplex modes simply and quickly with 1 click on the test case listed on the left-hand side of the window.

W-CDMA BTS receiver characteristics test (Option FTP)

TCM supports W-CDMA BTS receiver test cases that are defined in TS25.141 clause 7.

Supported test cases

The following test cases are supported:

The following test cases are supported according to TS 25.141 V 12.1.0 (2013-09)		
7.2	Reference Sensitivity Level	
7.3	Dynamic Range	
7.4	Adjacent Channel Selectivity (ACS)	
7.5	Narrow Band Blocking	
7.5	In Band Blocking	
7.5	Out Band Blocking	
7.6	Intermodulation Characteristics	
7.6	Intermodulation Characteristics (Narrowband)	

Signal graphic

The graphic at the bottom of the window shows the position of wanted and interference signals, helping you to easily and quickly review and verify the current settings.

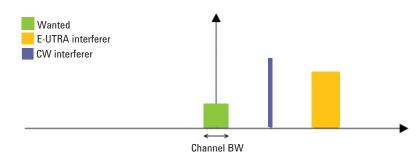


Figure 4. Signal graphic for TS36.141 7.8 receiver intermodulation test.

Single signal generator operation

In option ETP, you can combine wanted and interference signals into a single waveform and generate signals from a single signal generator, simplifying the physical connection and reducing the cost of test. The dynamic range between wanted and interference signals will be limited in single signal generator operation mode. The maximum offset frequency of the interferer will also be limited to the baseband bandwidth of the signal generator.

With Option FTP for W-CDMA BTS receiver test, only multiple signal generator operation mode is supported.

Hardware, Software, and License Requirements Signal Studio Option requirements

For TS36.141 clause 7 receiver characteristics test only

Model-Option	Description
- N7624B-1FP or 3FP ¹ , HFP, SFP	Signal Studio for LTE and LTE-Advanced FDD (Basic and Advanced R9)
– N7625B-1FP or 3FP ¹ , EFP, QFP	Signal Studio for LTE and LTE-Advanced TDD (Basic and Advanced R9)

^{1. 1}FP for E4438C, 3FP for N5182A/B or N5172B.

For both TS36.141 clause 7 and 8 tests

Model-Option	Description
- N7624B-3FP or 6FP1, WFP2	Advanced LTE FDD R9 Real-Time UL
- N7625B-3FP or 6FP1, WFP2	Advanced LTE TDD R9 Real-Time UL

^{1. 3}FP for N5182B/N5172B, 6FP for N5106A.

2. No waveform playback licenses required. Real-time option can play back arbitrary waveforms generated by Test Case Manager.

For TS25.141 clause 7 receiver characteristics test

Model-Option	Description
– N7600B-1FP or 3FP ¹ , EFP, FFP, QFP	Signal Studio for W-CDMA/HSPA+ (Basic and Advanced)

^{1. 1}FP for E4438C, 3FP for N5182A/B or N5172B.

Supported signal generators and recommended options

For TS36.141, TS25.141 clause 7 receiver characteristics test

Model-Option	Description
Wanted, E-UTRA interferer, CW interferer	
- N5182B-506, 656, (657 ¹), 009, 1EQ, 403, UNV	MXG X-Series vector signal generator
- N5172B-506, 653, (6551), 009, 403, UNV	EXG X-Series vector signal generator
- N5182A-506, 652, (6541), 403, 1EQ, UNV, (0192)	First generation MXG vector signal generator
- E4438C-506, 601, (602 ^{1, 2}), 403	ESG-C vector signal generator
CW interferer for blocking test	
- N5183A-520	MXG Microwave Analog Signal Generator
– E8257D-520, UNX	PSG analog signal generator

^{1.} Wider baseband bandwidth option is recommended for single SG operation that combines wanted and interferer as delta frequency is limited by baseband bandwidth.

For both TS36.141 clause 7 and 8 tests

Model-Option	Description
Using external fader	
- N5182B-506, 656, (657), 660 ¹ , 009, 1EQ, 403, UNV	MXG X-Series vector signal generator
- N5172B-506, 653, (655), 660 ¹ , 009, 403, UNV	EXG X-Series vector signal generator

^{1.} Only 1 unit with real-time signal generation option (660) is required for clause 8 closed loop test. Refer to clause 7 configuration for additional E-UTRA interferer SG.

Model-Option	Description
Including MIMO and Channel Fading ³	
- N5106A-622, 632 or 634 ¹ , EFP, JFP, QFP, TFP	PXB baseband generator and channel simulator
- N5182B-506 ²	MXG X-Series vector signal generator
- N5172B-506 ²	EXG X-Series vector signal generator

^{1.} Option 632 for 2x Rx antenna and Option 634 for 4x Rx antenna.

^{2.} Required by TS25.141 clause 7 receiver characteristics tests.

^{2.} Same number of units as eNB Rx antenna are required.

^{3.} Additional CW interferer required for clause 7 blocking test.

Ordering Information

Test Case Manager free trial

The N7649B Test Case Manager free 30-day trial license provides the majority of the TCM features and functions, including use of test case and hardware configurations. Redeem a free 30-day trial license online at:

www.keysight.com/find/ n7649b_trial

Signal playback requires the related Signal Studio license.

Signal Studio software free trial

Free 30-day trials of Signal Studio software provide unrestricted use of the features and functions, including signal generation, with your compatible platform. Redeem a trial license online at:

www.keysight.com/find/ SignalStudio trial

Software licensing and configuration

Test Case Manager offers the following licensing option:

Model-Option	Description
N7649B-ETP	LTE FDD and TDD eNB Receiver Test, Transportable, Perpetual
N7649B-FTP	WCDMA BTS Receiver Characteristics Test, Transportable, Perpetual

System requirements

- PC requirements
 - 200 MB HDD with 2.0 GB free disk space at runtime (5 GB or higher recommended)
 - 1024 x 768 screen resolution (1280 x 1024 or higher recommended)
- Operating system
 - Windows 7 Professional and Ultimate, Enterprise, 32-bit and 64-bit versions
 - Windows XP Professional, SP3 32-bit
- Additional required components:
 - Keysight License Manager version 3.7 or later
 - Keysight IO Libraries, version 15.5 or later
 - Microsoft .NET Framework 4.0
 - Microsoft .NET Framework 3.5 SP1

Additional Information

Websites

Access the comprehensive online documentation, which includes the complete software HELP, download the software, and request a trial license.

Test Case Manager www.keysight.com/find/N7649b

Signal Studio for 3GPP LTE/LTE-Advanced TDD and FDD www.keysight.com/find/N7625B www.keysight.com/find/N7624B

Signal Studio for W-CDMA/HSPA+ www.keysight.com/find/N7600B

Keysight's LTE design and test solutions www.keysight.com/find/LTE

Keysight's W-CDMA/HSPA+ design and test solutions www.keysight.com/find/WCDMA

Literature

Move Forward to What's Possible in LTE, Brochure, 5989-7817EN Move Forward to What's Possible in TD-LTE, Brochure, 5990-4245EN Keysight 3GPP Long Term Evolution, Application Note, 5989-8139EN Signal Studio Software, Brochure, 5989-6448EN

myKeysight

myKeysight

www.keysight.com/find/mykeysight

A personalized view into the information most relevant to you.

Three-Year Warranty

3 YR

www.keysight.com/find/ThreeYearWarranty

Keysight's commitment to superior product quality and lower total cost of ownership. The only test and measurement company with three-year warranty standard on all instruments, worldwide.

Keysight Assurance Plans



www.keysight.com/find/AssurancePlans

Up to five years of protection and no budgetary surprises to ensure your instruments are operating to specification so you can rely on accurate measurements.

www.keysight.com/go/quality



Keysight Technologies, Inc. DEKRA Certified ISO 9001:2008 Quality Management System

Keysight Channel Partners

www.keysight.com/find/channelpartners

Get the best of both worlds: Keysight's measurement expertise and product breadth, combined with channel partner convenience.

www.keysight.com/find/SignalStudio

For more information on Keysight Technologies' products, applications or services, please contact your local Keysight office. The complete list is available at: www.keysight.com/find/contactus

Americas

Canada	(877) 894 4414
Brazil	55 11 3351 7010
Mexico	001 800 254 2440
United States	(800) 829 4444

Asia Pacific

Australia	1 800 629 485
China	800 810 0189
Hong Kong	800 938 693
India	1 800 112 929
Japan	0120 (421) 345
Korea	080 769 0800
Malaysia	1 800 888 848
Singapore	1 800 375 8100
Taiwan	0800 047 866
Other AP Countries	(65) 6375 8100

Europe & Middle East

Austria	0800 001122
Belgium	0800 58580
Finland	0800 523252
France	0805 980333
Germany	0800 6270999
Ireland	1800 832700
Israel	1 809 343051
Italy	800 599100
Luxembourg	+32 800 58580
Netherlands	0800 0233200
Russia	8800 5009286
Spain	800 000154
Sweden	0200 882255
Switzerland	0800 805353
	Opt. 1 (DE)
	Opt. 2 (FR)

Opt. 2 (FR)
Opt. 3 (IT)

United Kingdom 0800 0260637

For other unlisted countries: www.keysight.com/find/contactus (BP-09-04-14)

