
# Keysight Technologies DCA Probes & Accessories

Technical Overview





# N1027A-45A Accessory Kit for Remote Head Modules

### Kit consists of:

Quantity	Part number	Description
Qualitity	raitiiuiiibei	Description
1	8710-1582	0.57 Nm (5 lb-in) torque wrench
2	N1027A-1PB	Remote head brackets
2	11901C	2.4 mm male to 3.5 mm female adapter
2	N9398G	1.85 mm DC block
2	N5520A	1.85 mm male to male adapter
2	N5520B	1.85 mm female to female adapter
2	N1027A-1C1	1.85 mm cable
1	9300-1367	ESD wrist strap
1	9300-0980	ESD ground cord
1	N1027A-1AC	Accessory case



# Clock Recovery Phase Matching Cable Kits

### N1027A-S32 kit

1x N1075-60013 9/125 um single-mode fiber, FC/PC, 5.3 m 2x N1075-60017 2.92 mm male-to-male coaxial cable, 1m<sup>1</sup>

### N1027A-M14

1x N1075-60015 9/125 um single-mode fiber, FC/PC 7.1 m 1x N1075-60016 62.5/125 um multimode fiber, FC/PC, 6.0 m 2x N1075-60017 2.92 mm male-to-male coaxial cable, 1m<sup>1</sup>





<sup>1.</sup> To connect the N4877A recovered clock output to the 86100C/D trigger input and to connect the N4877A auxiliary output with an optional 86107A precision timebase.

### Adapters & Connector Savers

### Description below specifies gender of adapter

N5520A 1.85 mm male to 1.85 mm male adapter/connector saver N5520B 1.85 mm female to 1.85 mm female adapter/connector saver

N5520C 1.85 mm female to 1.85 mm male connector saver

11900A 2.4 mm male to 2.4 mm male adapter/connector saver 11900B 2.4 mm female to 2.4 mm female adapter/connector saver

11900C 2.4 mm female to 2.4 mm male connector saver

11901A 2.4 mm male to 3.5 mm male adapter 11901B 2.4 mm female to 3.5 female adapter 11901C 2.4 mm male to 3.5 mm female adapter 11901D 2.4 mm female to 3.5 mm male adapter

85130-60010
83059A
83059B
2.4 mm female to 3.5 mm male NMD bulkhead adapter
3.5 mm male to 3.5 mm male adapter/connector saver
3.5 mm female to 3.5 mm female adapter/connector saver

83059C 3.5 mm female to 3.5 mm male connector saver

3.5 mm female to 3.5 mm female adapter/connector saver

2.4 mm connectors are mechanically compatible with 1.85 mm.

2.92 mm connectors are mechanically compatible with 3.5 mm and SMA connectors.

### Examples:

Use two 11901Cs to connect SMA cables to an N1045A-02F or 86108B-HBW or N4903B.

Use 5061-5311 as a connector saver for the 86112A, 54754A or 86105X electrical inputs.







# DC Blocks, Phase Trimmers, Cables, Caps

 N9398G
 1.85 mm male-to-female DC block 16V 700 kHz - 67 GHz

 N9398F
 2.4 mm male-to-female DC block 16V 50 kHz - 50 GHz

 N9398C
 3.5 mm male-to-female DC block 16V 50 kHz - 26.5 GHz

N1027A-PT2 2.4 mm male-to-female phase trimmer N1027A-PT3 3.5 mm male-to-female phase trimmer

N1027A-1C1 1.85 mm coaxial male-to-male cable, 67 GHz, 10 cm

N4910A 2.4 mm male-to-male matched coaxial cable pair, 61 cm N4871A 3.5 mm male-to-male matched coaxial cable pair, 91 cm

N1027A-1CF Shipping cap to protect 1.85/2.4 mm female inputs N1027A-1CM Shipping cap to protect 1.85/2.4 mm male inputs

2.4 mm connectors are mechanically compatible with 1.85 mm.
2.92 mm connectors are mechanically compatible with 3.5 mm and SMA connectors.

### Examples:

The N1045A-04F requires four N1027A-1CF caps.



N9398F





N1027A-PT2

# Attenuators, Terminations

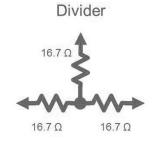
8493C-003	3.5 mm 3 dB attenuator
8493C-006	3.5 mm 6 dB attenuator
8493C-010	3.5 mm 10 dB attenuator
8493C-020	3.5 mm 20 dB attenuator
8490D-003	2.4 mm 3 dB attenuator
8490D-006	2.4 mm 6 dB attenuator
8490D-010	2.4 mm 10 dB attenuator
8490D-020	2.4 mm 20 dB attenuator
909D-011	3.5 mm female 50 Ohm load
909D-301	3.5 mm male 50 Ohm load
85138A	2.4 mm male 50 Ohm load
85138B	2.4 mm female 50 Ohm load
85140A	2.4 mm male short
85140B	2.4 mm female short
85141A	2.4 mm male open
85141B	2.4 mm female open



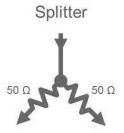
# Power Dividers, Splitters

5 mm power divider, DC to 26.5 GHz
4 mm power divider, DC to 50 GHz
,

11667B 3.5 mm power splitter, DC to 26.5 GHz 11667C 2.4 mm power splitter, DC to 50 GHz









### Storage

### See also www.keysight.com/find/parts

N1000-40008 Front cover for 86100D1

N1027A-1AC Accessory case<sup>2</sup>

N1027A-1MC Module storage case for N1045A module N1027A-1CL Clip for N1045A cable management N1027A-2CL Clip for two N1045A remote heads

86101-60017 Module filler panel for 86100A/B/C/D (1/4 bay width) $^3$  Module filler panel for 86100A/B/C/D (1/2 bay width) $^3$ .

- 1. Does not fit 86100A/B/C mainframes.
- 2. Empty N1027A-45A case (see photo on page 2).
- 3. Use filler panels to ensure proper airflow through the inside of modules. Otherwise the movement of air may be cut short, and components may overheat in hot environments.
- 4. While supplies last. Otherwise use two 86101-60017.



N1000-40008





7A-1CL N1027A-2CL



### **ESD Protection**

N9355CK01 3.5 mm DC coupled limiter

9300-1308 ESD heel strap 9300-1367 ESD wrist strap 9300-0980 ESD ground cord

9300-1484 ESD desk mat





# Rackmount Kits, Tools

1CM030A Rackmount kit for 86100A/B/C

1CP018A Rackmount kit with handles for 86100A/B/C

1CM015A Rackmount kit for 86100D

1CP020A Rackmount kit with handles for 86100D

8710-1582 0.57 nm (5 lbs-in) torque wrench<sup>1</sup> 8710-1765 0.9 nm (8 lbs-in) torque wrench<sup>2</sup> 8710-1764 0.9 nm (8 lbs-in) torque wrench<sup>3</sup>









- 1. Recommended for 1.85/2.4 mm DCA connectors (e.g. N1045A, 86116C, 86118A).
- 2. Recommended for 3.5 mm DCA connectors (e.g. 54754A, 86105x, 86112A).
- 3. Recommended for DCA bulkheads (e.g. 86100x trigger input, 54754A, 86105x, 86112A).

# InfiniiMax III - 30 GHz Probing System Overview

### Probe amps

- 16 GHz 30 GHz (Highest bandwidth in the market)
- Industry's highest fidelity and accuracy
- Bandwidth upgradable



InfiniiMax III probe amps (N2800A-03A) 16 GHz, 20 GHz, 25 GHz, 30 GHz

### Probe heads and accessories



N2838A 25 GHz PCB ZIF probe tips



N5439A ZIF probe head N5440A 28 GHz 450 ohm ceramic tips N5447A 28 GHz 200 ohm ceramic tips



N5445A 30 GHz browser



N5444A 2.92 mm /3.5 mm/SMA 28 GHz probe adapter



N5441A 16 GHz solder-in probe head



N2836A 26 GHz solder-in probe head

### Probe adapters



N5477A Sampling oscilloscope adapter



N5449A Hi impedance probe adapter



N5442A Precision BNC 50 ohm adapter



N5443A Performance verification & deskew fixture

# Using InfiniiMax III Probe with DCAs

- For directly connecting to any DCA module with a 3.5 mm bulkhead connector: N5477A sampling oscilloscope adapter to InfiniiMax III probes.
- For directly connecting to any DCA module with a 2.4 mm bulkhead connector: N1022B plus 85130-60010 2.4 mm (f) to 3.5 mm (m) NMD adapter.
- For modules that do not have built-in probe power: add an 1143A probe power supply with Option 001.
- N5477A plus InfiniiMax III N2803A probe provide 30 GHz bandwidth.



85130-60010 2.4 F -3.5 M



N5477A sample oscilloscope adapter for InfiniiMax III



11/2/

# Using InfiniiMax I/II Probe with DCAs

### Required accessories and instruments:

- For directly connecting to any DCA module with a 3.5 mm bulkhead connector: N1022B.
- For directly connecting to any DCA module with a 2.4 mm bulkhead connector: N1022B plus 85130-60010.
- For modules that do not have built-in probe power: add an 1143A probe power supply with Option 001.
- E2655C performance verification and deskew fixture for probe calibration and performance verification.

### Typical 1134A Configuration for 86117A

Model	Description	Quantity
1134A	7 GHz probe amp	1
E2669A	Differential connectivity kit	1
N1022B	Probe adapter	1
85130-60010	2.4 to 3.5 mm adapter	1
1143A	Probe power supply	1
Option 001	5-foot power extension cable	1
E2665C	Calibration/deskew fixture	1

# N1021B 18 GHz Differential TDR/TDT Probe Kit

Qty.	Description	Replacement
1	Differential TDR probe	_
1	Pair of matched cables (1 m)	N1021-60003
2	SMA short (m)	0960-0055
2	SMA load 50 Ohm (m)	1810-0118
2	SMA adapter (f-f)	1250-1666
1	Adapter to positioners (includes two 2.5 mm screws and one Allen wrench)	N1021-60008
1	ESD wrist strap	9300-1367
1	ESD wrist strap ground cord	9300-0980
1	ESD warning label stickers	_
1	User's guide (either printed or on CD)	_
1	Box with foam insert	_



# Optical Interfaces

- DCA modules (8610XX, 8611XX, 83496X, N107XX)
  - Have removable connector interfaces
  - Ship with 81000FI FC/PC pre-installed
  - Compatible with 81000xl interfaces shown here (sold separately)
- Internal fiber tip is mini HMS-10 ferrule
  - Requires patchcords with straight physical contact (DIN, E2000, FC/PC, LC, MU, SC, or ST connector)
  - Easy to clean just unscrew the connector interface



81000FI – FC/PC (Ships standard with all optical inputs on modules for the DCA family)



81000LI - LC



81000KI - SC



81000HI - E2000



81000MI - MU



81000SI - DIN4108/47256




81000VI - ST

# Training Tools and Devices

Available from www.keysight.com/find/parts

N1040-66410 TDR/TDT, equalization and de-embedding demo board



# Appendix: DCA Input Connectors

Product	Probe power	3.5 mm	2.4 mm	1.85 mm	Optical	Comment
54754A	Yes	f/f CS				
83496B	No	f/f CS			FC/PC nut	
86100C/D	No	f/f CS				Trigger input
86105C	No	f/f CS			FC/PC nut	
86105D	No	f/f CS			FC/PC nut	
86107A	No	f/f CS	f/f CS			2.4 mm only on 40 GHz input
86108A	Yes	f/f CS				
86108B	Yes	f/f CS	f/f CS			2.4 mm only on 50 GHz input
86112A	Yes	f/f CS				
86115D	No				FC/PC nut	
86116C	No			m fixed	FC/PC nut	
86117A	No		f/f CS			
86118A	No			f fixed		
N1045A-xxF	No			f fixed		
N1045A-xxM	No			m fixed		

f/f CS Female/female connector saver (bulkhead is male, customer can remove connector saver)

m/m CS Male/male connector saver (bulkhead is female, customer can remove connector saver)

f fixed Female fixed interface m fixed Male fixed interface

 $FC/PC \ nut\ 86100FI\ straight\ FC/PC\ interface\ (customer\ can\ exchange\ it\ with\ interfaces,\ see\ Optical\ Interfaces\ on\ page\ 9)$ 

### Appendix: RF/Microwave Connectors

### 3.5 mm connector

The 3.5 mm connector was primarily developed at Hewlett Packard – now Keysight Technologies, Inc. with early manufacturing at Amphenol. Its design strategy focused on highly-rugged physical interfaces that would mate with popular SMA dimensions, allowing thousands of repeatable connections. It is mode-free to 34 GHz.

### 2.92 mm connector

The 2.92 mm connector mates with SMA and 3.5 mm connectors and offers mode-free performance to 40 GHz.

### 2.4 mm connector

The 2.4 mm connector was developed by Hewlett Packard, Amphenol, and M/A-COM for use to 50 GHz. This design eliminates the fragility of the SMA and 2.92 mm connectors by increasing the outer wall thickness and strengthening the female fingers. It can mate with SMA, 3.5 mm and 2.92 mm, with the use of precision adapters. The 2.4 mm product is offered in three quality grades: general purpose, instrument, and metrology. General-purpose grade is intended for economy use on components, cables, and microstrip where limited connections and low repeatability is acceptable. Instrument-grade is best suited for measurement applications where repeatability and long life are primary considerations. Metrology-grade is best suited for calibration applications where the highest performance and repeatability are required.

### 1.85 mm connector

The 1.85 mm connector was developed in the mid-1980s by Hewlett Packard (now Keysight Technologies) for mode-free performance to 65 GHz. Hewlett Packard offered their design as public domain in 1988 to encourage standardization of connector types; a few devices are available from various manufacturers for research work. The 1.85 mm connector mates with the 2.4 mm connector and has the same ruggedness. In recent years, the 1.85 mm connector has been optimized to operate mode-free to 67 GHz.

# Appendix: Literature References

Using the Keysight N5477A Sampling Oscilloscope Adapter

RF and Microwave Test Accessories Catalog
(www.keysight.com/find/mta)

86100D DCA-X Data Sheet
(www.keysight.com/find/dcax)

5990-8661EN

5990-8661EN

N5477-97000

#### myKeysight

### myKeysight

### www.keysight.com/find/mykeysight

A personalized view into the information most relevant to you.

#### www.axiestandard.org



AdvancedTCA® Extensions for Instrumentation and Test (AXIe) is an open standard that extends the AdvancedTCA for general purpose and semiconductor test. Keysight is a founding member of the AXIe consortium. ATCA®, AdvancedTCA®, and the ATCA logo are registered US trademarks of the PCI Industrial Computer Manufacturers Group.

#### www.lxistandard.org



LAN eXtensions for Instruments puts the power of Ethernet and the Web inside your test systems. Keysight is a founding member of the LXI consortium.

#### www.pxisa.org



PCI eXtensions for Instrumentation (PXI) modular instrumentation delivers a rugged, PC-based high-performance measurement and automation system.

### Three-Year Warranty



### www.keysight.com/find/ThreeYearWarranty

Keysight's commitment to superior product quality and lower total cost of ownership. The only test and measurement company with three-year warranty standard on all instruments, worldwide.

### Keysight Assurance Plans



#### www.keysight.com/find/AssurancePlans

Up to five years of protection and no budgetary surprises to ensure your instruments are operating to specification so you can rely on accurate measurements.

### www.keysight.com/quality



Keysight Technologies, Inc. DEKRA Certified ISO 9001:2008 Quality Management System

### Keysight Channel Partners

### www.keysight.com/find/channelpartners

Get the best of both worlds: Keysight's measurement expertise and product breadth, combined with channel partner convenience.

### www.keysight.com/find/mta

www.keysight.com/find/dcax

For more information on Keysight Technologies' products, applications or services, please contact your local Keysight office. The complete list is available at: www.keysight.com/find/contactus

#### **Americas**

Canada	(877) 894 4414
Brazil	55 11 3351 7010
Mexico	001 800 254 2440
United States	(800) 829 4444

#### Asia Pacific

Australia	1 800 629 485
China	800 810 0189
Hong Kong	800 938 693
India	1 800 112 929
Japan	0120 (421) 345
Korea	080 769 0800
Malaysia	1 800 888 848
Singapore	1 800 375 8100
Taiwan	0800 047 866
Other AP Countries	(65) 6375 8100

#### Europe & Middle East

Austria	0800 001122
Belgium	0800 58580
Finland	0800 523252
France	0805 980333
Germany	0800 6270999
Ireland	1800 832700
Israel	1 809 343051
Italy	800 599100
Luxembourg	+32 800 58580
Netherlands	0800 0233200
Russia	8800 5009286
Spain	0800 000154
Sweden	0200 882255
Switzerland	0800 805353
	Opt. 1 (DE)
	Opt. 2 (FR)
	Opt. 3 (IT)

For other unlisted countries: www.keysight.com/find/contactus (BP-07-10-14)

0800 0260637

United Kingdom

