Keysight Technologies Millimeter Wave Frequency Extenders From Virginia Diodes Inc. for the Keysight PSG Signal Generators

Technical Overview

The Keysight Technologies, Inc. PSG-series signal generators provide outstanding performance across a broad set of characteristics, including output power, phase noise, spurious and harmonic distortion, as well as flexible modulation for frequencies up to 67 GHz. When paired with a new line of frequency extenders from Virginia Diodes Inc. (VDI), many of these capabilities are available up to 1.1 THz to meet the requirements of both established and emerging millimeter wave applications.



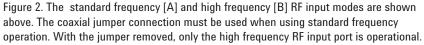
The E8257DVxx signal generator frequency extension modules expand the operating range of microwave signal generators up into the millimeter frequency range. They combine high output power and low phase noise with broad frequency coverage over full waveguide bands. Standard features include TTL-controlled on/off modulation up to approximately 1 kHz and voltage-controlled RF attenuation (UCA). The RF signal from the signal generator gets multiplied in the module to a much higher frequency and the resulting millimeter signal exits through the rectangular waveguide output. A single coaxial cable provides the connection between the signal generator and the E8257DVxx module.



Figure 1. This E8257DV03 frequency extender covers the WR3.4 band from 220 to 330 GHz.

The E8257DVxx modules provide two different RF inputs, depending on the frequency range of the signal generator. The standard RF input is designed for 20 GHz signal generators (see Figure 2), while the high-frequency RF input is optimized for a 40 or 50 GHz signal generator, depending on the waveguide band. The high frequency input bypasses the first multiplication block (i.e. a doubler or tripler) resulting in a cleaner output spectrum.





The effects of multiplication on modulated signals

Multiplication works very well for both CW and pulsed signals. Note, however, that the pulse rise and fall times may be altered somewhat compared to the original microwave pulse. The millimeter pulse may sometimes have sharper rise/fall times than the original non-multiplied pulse, particularly if the original pulse had relatively slow rise/fall times.

Millimeter source modules typically provide a fixed amount of output power, since the amplifiers operate in saturated mode. FM and phase modulation are impacted by the frequency extension modules in that the frequency or phase deviation will be multiplied along with the carrier frequency. Using a WR10 band (75 to 110 GHz) module with X6 multiplication in standard mode as an example, an FM modulated microwave signal with 10 MHz max deviation will be multiplied up to 60 MHz deviation at the waveguide output.

Because millimeter frequency extension modules are inherently non-linear devices, they are not suitable for AM modulation or any type of digital modulation that involves amplitude changes, such as QAM, because of the severe clipping that affects signal amplitude.

Through careful design, the unwanted harmonics of the input are typically suppressed by 20 dB or more compared to the desired output.

Power supply requirements

Each E8257DVxx frequency extension module requires an N5262VDI-175 external power supply.



Figure 3. The power supply is connected to the frequency extension module with the included DC power cable.

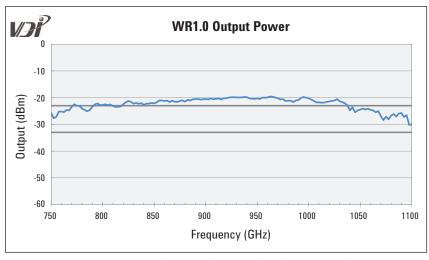


Figure 4. Measured output power for the E8257DV01 (750 GHz to 1.1 THz) frequency extension module.

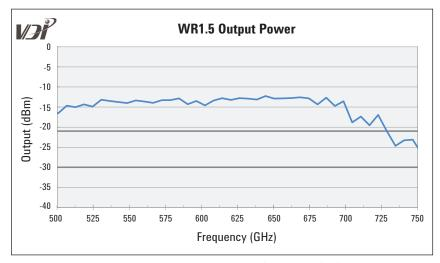


Figure 5. Measured output power for the E8257DV1B (500 to 750 GHz) frequency extension module.

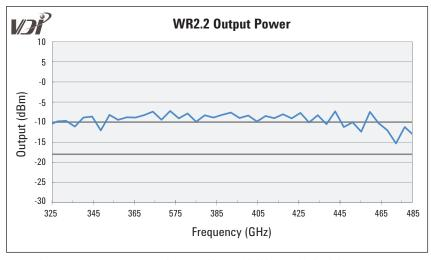


Figure 6. Measured output power for the E8257DV02 (325 to 500 GHz) frequency extension module.

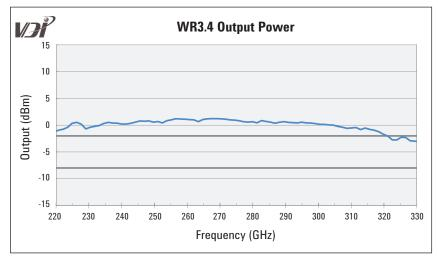


Figure 7. Measured output power for the E8257DV03 (220 to 330 GHz) frequency extension module.

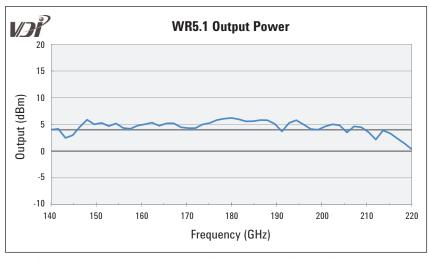


Figure 8. Measured output power for the E8257DV05 (140 to 220 GHz) frequency extension module.

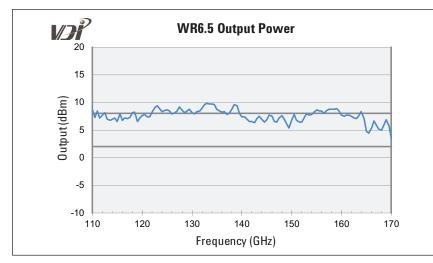


Figure 9. Measured output power for the E8257DV06 (110 to 170 GHz) frequency extension module.

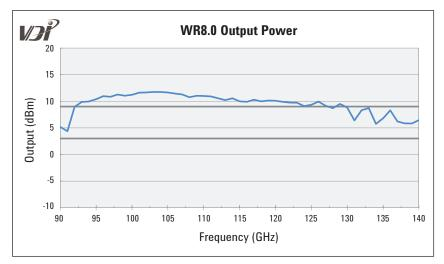


Figure 10. Measured output power for the E8257DV08 (90 to 140 GHz) frequency extension module.

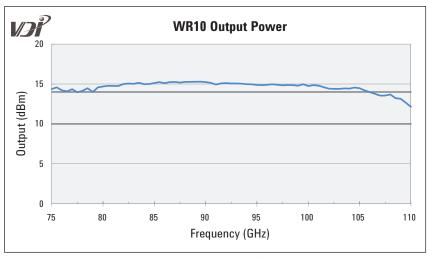


Figure 11. Measured output power for the E8257DV10 (75 to 110 GHz) frequency extension module.

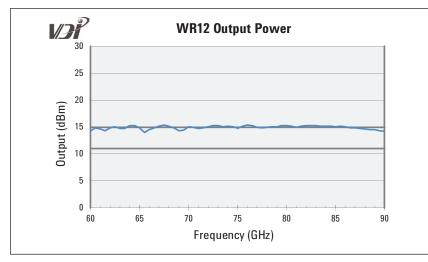


Figure 12. Measured output power for the E8257DV12 (60 to 90 GHz) frequency extension module.

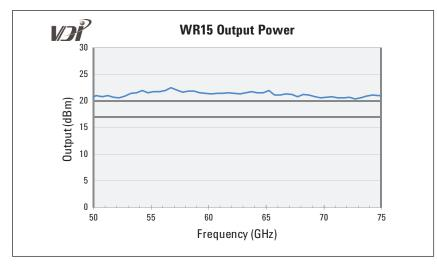


Figure 13. Measured output power for the E8257DV15 (50 to 75 GHz) frequency extension module.

08 | Keysight | Millimeter Wave Frequency Extenders From Virginia Diodes Inc. for the Keysight PSG Signal Generators - Technical Overview

Waveguide band	Frequency range (GHz)	RF input Multiplication mode factors	Multiplication	RF input frequen- cies (GHz)	Output power (dBm)	
			factors		Typical	Minimum
WR1.0	750 – 1,100	Standard	81	9.3 - 13.6	-23	22
		High	27	27.8 - 40.7		-33
WR1.5	500 – 750	Standard	54	9.3 - 13.9	-21	-30
		High	18	27.8 - 41.7		-30
WR2.2	325 - 500	Standard	36	9.0 - 13.9	-10	-18
		High	12	27.1 - 41.7		-10
WR3.4	220 - 330	Standard	18	12.2 – 18.3	-2	8
		High	9	24.4 - 36.7		-0
WR5.1	140 — 220	Standard	12	11.7 – 18.3	4	0
		High	6	23.3 - 36.7		U
WR6.5	110 – 170	Standard	12	9.2 - 14.2	8	2
		High	4	27.5 - 42.5		
WR8.0	90 - 140	Standard	9	10 - 15.6	9	3
		High	3	30 - 46.7		J
WR10	75 – 110	Standard	6	12.5 - 18.3	14	10
		High	3	25.0 - 36.7		10
WR12	60 - 90	Standard	6	10.0 - 15.0	15	11
		High	3	20.0 - 30.0		11
WR15	50 — 75	Standard	4	12.5 - 18.8	20 1	17
		High	2	25.0 - 37.5		17

Table 1. Characteristics

Table 2. Specifications

ſ	Description	Specification	Connector
PE input loval	Standard frequency	7 to 13 dBm	2.92 mm _(f)
RF input level	High frequency	3 to 3 dBm	2.4 mm (f)
RF output type	VDI precision flange		UG-387/UM
Amplitude modulation TTL/AM input		$0-5$ V, up to ${\sim}1~kHz$	BNC (f)
AC input for N5162VDI-175 p	power supply	100-240 VAC, 3.5A 50-60 Hz	NEMA 5-15P (U.S. & Canada)

Table 3. Ordering information

Keysight model number	VDI part number	Frequency range (GHz)	Description
E8257DV01	WR1.0SGX	750 — 1,100	WR1.0 signal generator frequency extender
E8257DV1B	WR1.5SGX	500 - 750	WR1.5 signal generator frequency extender
E8257DV02	WR2.2SGX	325 - 500	WR2.2 signal generator frequency extender
E8257DV03	WR3.4SGX	220 - 330	WR3.4 signal generator frequency extender
E8257DV05	WR5.1SGX	140 - 220	WR5.1 signal generator frequency extender
E8257DV06	WR6.5SGX	110 - 170	WR6.5 signal generator frequency extender
E8257DV08	WR8.0SGX	90 - 140	WR8.0 signal generator frequency extender
E8257DV10	WR10SGX	75 – 110	WR10 signal generator frequency extender
E8257DV12	WR12SGX	60 - 90	WR12 signal generator frequency extender
E8257DV15	WR15SGX	50 – 75	WR15 signal generator frequency extender
Option N5262VDI-175	VDI-175	N/A	Power supply for E8257DVxx SG extender (required for extender operation)

Accessories included with each E8257DVxx SG frequency extender:

 $2.92~mm_{(m)}$ to $2.92~mm_{(m)}$ coaxial cable, 1.2~m length $3.5~mm_{(f)}$ to $3.5~mm_{(f)}$ adaptor USB memory stick with documentation and calibration data

Accessories included with each N5262VDI-175 power supply:

DC cable for connection to the E8257DVxx frequency extender

Related web resources

For more information visit: www.keysight.com/find/SS_mmwave www.keysight.com/find/PSG

For more information on VDI's signal generator frequency extenders, visit: www.vadiodes.com

Virginia Diodes Inc. contact info:

979 2nd Street, SE Suite 309 Charlottesville, VA 22902

 Phone:
 (434) 297-3257

 Fax:
 (434) 297-3258

 Email:
 info@vadiodes.com

myKeysight

Three-Year Warranty

myKeysight

www.keysight.com/find/mykeysight

A personalized view into the information most relevant to you.



www.keysight.com/find/ThreeYearWarranty

Keysight's commitment to superior product quality and lower total cost of ownership. The only test and measurement company with three-year warranty standard on all instruments, worldwide.



www.keysight.com/quality

Keysight Technologies, Inc. DEKRA Certified ISO 9001:2008 Quality Management System

Keysight Channel Partners

www.keysight.com/find/channelpartners

Get the best of both worlds: Keysight's measurement expertise and product breadth, combined with channel partner convenience.

For more information on Keysight Technologies' products, applications or services, please contact your local Keysight office. The complete list is available at: www.keysight.com/find/contactus

Americas

Canada	(877) 894 4414
Brazil	55 11 3351 7010
Mexico	001 800 254 2440
United States	(800) 829 4444

Asia Pacific

Australia	1 800 629 485
China	800 810 0189
Hong Kong	800 938 693
India	1 800 112 929
Japan	0120 (421) 345
Korea	080 769 0800
Malaysia	1 800 888 848
Singapore	1 800 375 8100
Taiwan	0800 047 866
Other AP Countries	(65) 6375 8100

Europe & Middle East

0800 001122
0800 58580
0800 523252
0805 980333
0800 6270999
1800 832700
1 809 343051
800 599100
+32 800 58580
0800 0233200
8800 5009286
0800 000154
0200 882255
0800 805353
Opt. 1 (DE)
Opt. 2 (FR)
Opt. 3 (IT)
0800 0260637

For other unlisted countries: www.keysight.com/find/contactus (BP-07-10-14)



This information is subject to change without notice. © Keysight Technologies, 2013 - 2014 Published in USA, August 3, 2014 5991-3162EN www.keysight.com