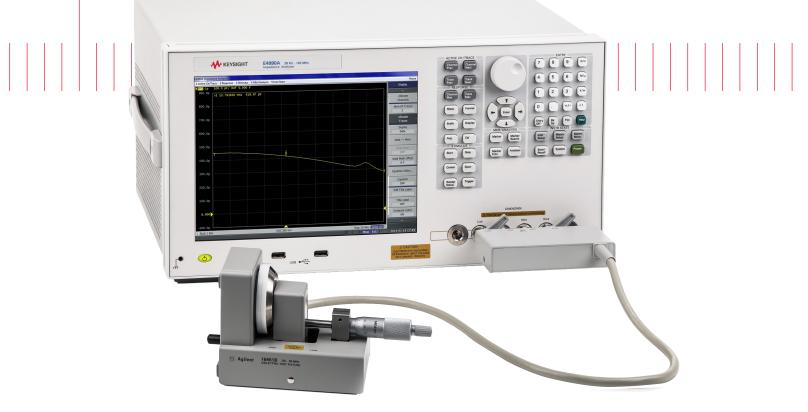
Keysight Technologies Materials Measurement: Dielectric Materials

Application Brief






# Overview

Increasing capability and performance of electronic equipment are supported by the development of new devices, which in turn is enabled by progress in material science and process technologies.

Dielectric materials play a key role in electronic circuits such as capacitors or insulators. Characterization of these materials in the early stage of development is essential to predict the performance of the final devices.

The electrical properties of a dielectric material are characterized by its complex permittivity. The real part of permittivity, also called dielectric constant, represents the material's ability to store energy when an external electric field is applied. Materials with a higher dielectric constant can store more energy in a small volume, while those with a lower value are preferred for signal transmission where minimum propagation delay is critical. The imaginary part of permittivity represents the loss dissipated in the material. Loss of material can lead to extra power consumption. It is possible to achieve various dielectric constants by controlling the micro structure of ceramics or nano composition of materials.

Impedance analyzers can be used with dielectric material test fixtures to provide a precise, repeatable, cost-effective and easyto-operate measurement system over wide frequency range.



## Problem

There are various ways of measuring dielectric constant, however it requires specialized knowledge of electromagnetic field theory.

The parallel plate capacitance method is generally used in low-frequency, which measures the capacitance of the material sandwiched between the two electrodes. Its principle is straightforward, but precise measurements are difficult due to the measurement errors, especially for low loss materials.

The complex permittivity is not a constant over a wide frequency range and must be evaluated at the frequency where the material is used, however, at higher frequencies, errors due to the measurement system become significant.

# Solution

3

ε.'

The parallel plate method uses two electrodes between which the material under test is sandwiched. The impedance of the material is measured and converted to the complex permittivity using the size of the material and the electrodes.

$$\epsilon^{*} = \epsilon_{r} - j\epsilon_{r} "$$

$$\epsilon^{*}_{r} = \frac{C_{p}}{\epsilon_{0}} \frac{t}{A} = \frac{C_{p} \times t}{\epsilon_{0} \times \pi \times (d/2)^{2}}$$

$$\epsilon_{r} " = \epsilon_{r} ' \times \tan \delta$$
where  $\epsilon^{*} : \text{complex permittivity}$ 

$$\epsilon_{0} : \text{permittivity of free space}$$

$$C_{p} : \text{measured capacitance}$$

$$\tan \delta : \text{measured loss tangent}$$

$$A : \text{Area of electrode}$$

$$d: \text{ diameter of electrode}$$

$$t: \text{thickness of sample material}$$

Figure 1. Parallel plate method

The Keysight 16451B dielectric material test fixture provides precise measurements up to 30 MHz when combined with the Keysight E4990A impedance analyzer. The 16451B, compliant to the ASTM D150 standard, has three electrodes, two of which form a capacitor and the remaining one provides a guard electrode. A part of the electrical field between the two electrodes flows outside of the dielectric material, which causes slightly large capacitance, i.e. "fringe capacitance." The guard electrode properly absorbs the current flowing through the fringe capacitance and provides accurate measurements.

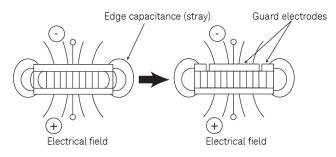


Figure 2. Effect of guard electrode

In preparation of the material, the flatness of the material surface is important to eliminate the air gap between the electrode and the material. To avoid the problem caused by the surface roughness, the following two methods can be used. One is to apply thin film electrodes on the surface of the dielectric material. Another method is the non-contacting electrode method, which derives the complex permittivity by comparing the two capacitances with and without the material between the electrodes. The 16451B supports both of these methods. View applications note 5980-2862EN for more details. Using this method, only real characteristic can be achieved with Keysight's Impedance analyzer solution, it provides 1) excellent phase accuracy enabling  $\tan \delta$ down to 0.006 and 2) takes into account of fringe effect of the test fixtures to extract true characteristics of MUT

The guard technique is effective at low frequencies, but at higher frequencies, the guard electrode gives an unfavorable effect to the electromagnetic field. The Keysight 16453A dielectric material fixture's state-of-the-art design with compact electrodes can extend the frequency range. The software eliminates the fringe capacitance when used with the Keysight E4991B impedance/ material analyzer.



16453A Lower electrode

Figure 3. Structure of the 16453A

In both systems, residual error due to the fixture and the analyzer can be removed by open/short/load compensation. The Keysight impedance analyzer has the compensation function as a standard feature, which enables accurate measurements over a wide frequency range.

These systems provide an accurate and efficient way to evaluate the dielectric property of the material without knowledge of electromagnetic theory or calibration techniques. All the calibration, correction and calculations are done by the analyzer and the results are directly obtained.

The graph below shows a permittivity example of different dielectric materials measured using the E4990A with the 16451B and the E4991B with the 16453A fixture.

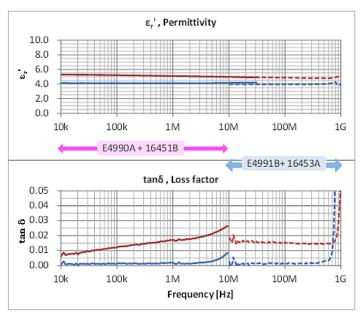


Figure 4. Measurement result example

For the evaluation of temperature characteristics of dielectric materials, a temperature chamber and heat resistant cables are required. Keysight supplies a program for chamber control and data analysis along with the heat resistant cable kit as an option for the E4991B.

# Conclusion

Advances in material science and process technologies have allowed for new devices through the development of new materials. Measurement systems with accuracy and stability are desired for time and cost effective evaluation.

The Parallel plate capacitance method is a standard technique for the evaluation of dielectric material. Fringe capacitance is a major source of errors and can be eliminated by using the appropriate fixture and/or software correction, which enables simple and repeatable measurements over a wide frequency range.

Keysight Technologies provides impedance analyzers, fixtures, calibration technique, software for data analysis, and temperature characteristic evaluation.

For more information, application notes and papers are available under references.

# References

- Teirikangas, Merja, Jari Juuti, and Heli Jantunen. "ORGANIC-INORGANIC RF COMPOSITES WITH ENHANCED PERMITTIVITY BY NANOPARTICLE ADDITIONS." Progress In Electromagnetics Research 115 (2011).
- 2. Liu, Xiaoxu, et al. "Electrical and mechanical property study on three-component polyimide nanocomposite films with titanium dioxide and montmorillonite." Thin Solid Films 544 (2013): 352-356.
- Liu, Xiaoxu, et al. "The property and microstructure study of polyimide/nano-TiO< sub> 2</sub> hybrid films with sandwich structures." Thin Solid Films 544 (2013): 54-58.
- Kim, Jin-Bong, Jin-Wo Yi, and Jung-Eun Nam. "Dielectric polymer matrix composite films of CNT coated with anatase TiO< sub> 2</sub>." Thin Solid Films 519.15 (2011): 5050-5055.
- Sood, Bhanu, et al. "Comparison of Printed Circuit Board Property Variations in Response to Simulated Lead-Free Soldering." Electronics Packaging Manufacturing, IEEE Transactions on 33.2 (2010): 98-111.
- ASTM, "Test methods for A-C loss characteristics and permittivity (dielectric constant) of solid electrical insulating materials," ASTM Standard D 150, American Society for Testing and Materials
- The Institute for Interconnecting and Packaging Electronic Circuits, 22 15 Sanders Road, Northbrook, IL 60062, www.iDc.org., IPCTM-650 Test Methods Manual, 2.5.5.9
- McDonald, K. F., and K. Slenes. "Advanced Capacitor Development for Marxed Modulators." Pulsed Power Conference, 2005 IEEE. IEEE, 2005.
- O'Connor, K. A., J. Smith, and R. D. Curry. "Dielectric characterization of polymer-ceramic nanocomposites." Pulsed Power Conference, 2009. PPC'09. IEEE. IEEE, 2009.
- 10. Solutions for Measuring Permittivity and Permeability with LCR Meters and Impedance Analyzers, Application Note 1369-1 Literature number 5980-2862EN
- 11. Basics of Measuring the Dielectric Properties of Materials, Application note, Literature number 5989-2589EN

# Web Resources

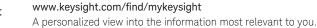
Visit our websites for additional product information.

Materials Test Equipment: www.keysight.com/find/materials

Impedance Analyzers and LCR Meters: www.keysight.com/find/impedance

#### myKeysight

## myKeysight





www.axiestandard.org AdvancedTCA® Extensions for Instrumentation and Test (AXIe) is an



open standard that extends the AdvancedTCA for general purpose and semiconductor test. Keysight is a founding member of the AXIe consortium.

#### www.lxistandard.org

LAN eXtensions for Instruments puts the power of Ethernet and the Web inside your test systems. Keysight is a founding member of the LXI consortium.

## www.pxisa.org



PCI eXtensions for Instrumentation (PXI) modular instrumentation delivers a rugged, PC-based high-performance measurement and automation system.



## Three-Year Warranty

### www.keysight.com/find/ThreeYearWarranty

Keysight's commitment to superior product quality and lower total cost of ownership. The only test and measurement company with three-year warranty standard on all instruments, worldwide.

## Keysight Assurance Plans

#### www.keysight.com/find/AssurancePlans

Up to five years of protection and no budgetary surprises to ensure your instruments are operating to specification so you can rely on accurate measurements.



## www.keysight.com/quality

Keysight Electronic Measurement Group DEKRA Certified ISO 9001:2008 Quality Management System

#### Keysight Channel Partners

#### www.keysight.com/find/channelpartners

Get the best of both worlds: Keysight's measurement expertise and product breadth, combined with channel partner convenience.

For more information on Keysight Technologies' products, applications or services, please contact your local Keysight office. The complete list is available at: www.keysight.com/find/contactus

#### Americas

Canada	(877) 894 4414
Brazil	55 11 3351 7010
Mexico	001 800 254 2440
United States	(800) 829 4444

#### Asia Pacific

Australia	1 800 629 485
China	800 810 0189
Hong Kong	800 938 693
India	1 800 112 929
Japan	0120 (421) 345
Korea	080 769 0800
Malaysia	1 800 888 848
Singapore	1 800 375 8100
Taiwan	0800 047 866
Other AP Countries	(65) 6375 8100

#### Europe & Middle East

Austria	0800 001122
Belgium	0800 58580
Finland	0800 523252
France	0805 980333
Germany	0800 6270999
Ireland	1800 832700
Israel	1 809 343051
Italy	800 599100
Luxembourg	+32 800 58580
Netherlands	0800 0233200
Russia	8800 5009286
Spain	0800 000154
Sweden	0200 882255
Switzerland	0800 805353
	Opt. 1 (DE)
	Opt. 2 (FR)
	Opt. 3 (IT)

United Kingdom

For other unlisted countries: www.keysight.com/find/contactus (BP-06-09-14)

0800 0260637



This information is subject to change without notice. © Keysight Technologies, 2014 Published in USA, July 17, 2014 5991-4713EN www.keysight.com