Keysight Technologies InfiniiVision 6000L Series Low-Profile Oscilloscopes

The most space efficient, and affordable LXI C compliant oscilloscopes

Data Sheet





Introduction

Four channels in only 1U space

Industry-leading performance:

- 4-channel digital storage oscilloscope (DSO) models
- Low profile, high density 1U (4.45 cm, 1.75 inches) package
- LXI class C compliant
- 100 MHz, 500 MHz and 1 GHz analog bandwidth
- Up to 4 GSa/s sample rate
- Standard 8 Mpts MegaZoom III deep memory
- Full-scale connectivity Standard USB, LAN, GPIB interface with XGA video output

- 8-bit vertical resolution (extensible to 12 bits)
- Built-in Web browser control
- IVI-COM driver
- 100% software compatible with 6000A Series portable oscilloscopes
- Optional segmented memory application
- Optional secure environment mode

The highest performance and lowest cost automated test oscilloscope in its class.

Low-profile, high-density package saves rack space

The InfiniiVision 6000L Series oscilloscopes provide up to 1-GHz bandwidth in a space-saving 1U-high 19-inch wide package so it saves your valuable rack space. The oscilloscopes have side and rear air vents (no top or bottom air vents) so other instruments can be mounted directly above or below them. Rack mount brackets and rack rails are standard with every unit.

LXI class C compliant

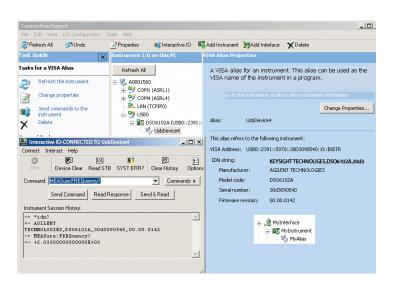
LAN eXtensions for Instrumentation (LXI) is the architecture for test systems that's based on proven, widely used standards such as Ethernet. By specifying the interaction of those standards, LXI enables fast, efficient, cost-effective creation and reconfiguration of test systems. The InfiniiVision 6000L Series oscilloscopes are fully LXI class C compliant. The InfiniiVision 6000L Series oscilloscopes follow specified LAN protocols, and adhere to LXI requirements such as a built-in Web control server, IVI driver software, and more.

Easy system integration and configuration

To simplify system development, the InfiniiVision 6000L Series oscilloscopes come standard with an IVI-COM (Interchangeable Virtual Instruments) driver, and they support easy-to-use SCPI commands. The standard Keysight Technologies, Inc. I/O Library Suite makes it easy to configure and integrate instruments into your system – even if your system includes instruments from other vendors.



Make the most of your rack space with an InfiniiVision 6000L Series oscilloscope.



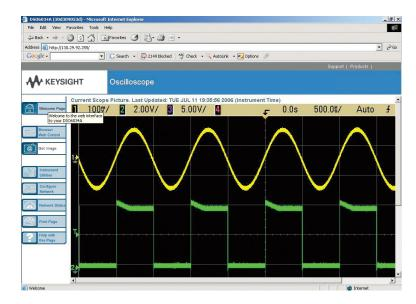
Establish instrument connection faster with Keysight I/O Library Suite.

Built-in Web control

The built-in Web server provides remote access and control of the instrument via a standard Java-enabled Web browser on your computer. You can communicate with the scope over the scope's built-in LAN interface. Using the Web browser you can set up measurements, monitor waveforms, capture screen images and operate the scope remotely. Through the remote front panel you have access to the built-in help system that is available in eleven languages. Simply right click on the soft keys to see help for that function. You can also send SCPI commands over the LAN to control your scope. Wherever you are, your InfiniiVision 6000L Series scope is as close as the nearest Web browser.

Optional secure environment mode

The optional secure environment mode provides the highest level of security by ensuring that internal memory is clear of all setup and trace settings in compliance with National **Industrial Security Program** Operating Manual (NISPOM) Chapter 8 requirements. You can move the instrument out of a secure area with confidence. When this option is installed, it will store setups and traces to internal volatile memory only. To permanently store data, you can save it to an external memory device via the oscilloscope's front-panel USB port.



Remotely display and control your InfiniiVision 6000L oscilloscope from any Java-enabled web browser over the oscilloscope's built-in LAN interface.

Up to 12 bits of resolution

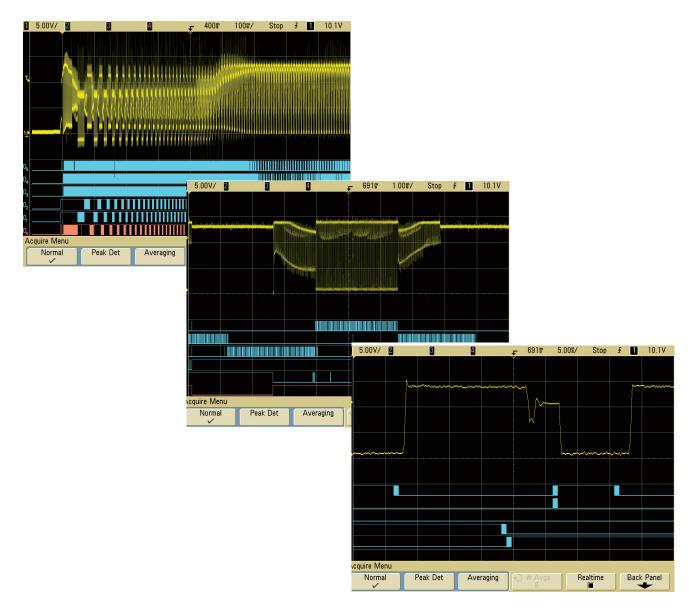
High resolution mode offers up to 12 bits of resolution in real-time mode, which reduces noise and increases vertical resolution. When operating at slow time base ranges, the InfiniiVision 6000L Series oscilloscopes serially filter sequential data points and map the filtered results to the display. In certain situations, user-controlled averaging can also be used to obtain greater than 8-bits of resolution.

Time base	Bits of resolution
< 100 nsec/div	8
500 nsec/div	9
2 μsec/div	10
10 μsec/div	11
≥ 50 µsec/div	12

Powerful acquisition with MegaZoom-III deep memory

8 Mpt of MegaZoom deep memory comes standard so you can capture long, non-repeating signals, while maintaining high sample rates and good timing resolution. This lets you quickly zoom in on areas of interest. In single-channel mode with 8 Mpts of memory, the DSO6104L can capture a signal over a 2-msec period with a sampling rate of 4-GSa/s (0.25-nsec period).

The fast sample rate and deep memory ensure that all highfrequency signal components, up to the full bandwidth of the scope, are captured.



MegaZoom III deep memory helps you find details buried in complex signals. You can view fast waveform updates of signals by means of an external dislpay connected to the oscilloscope's XGA out port.

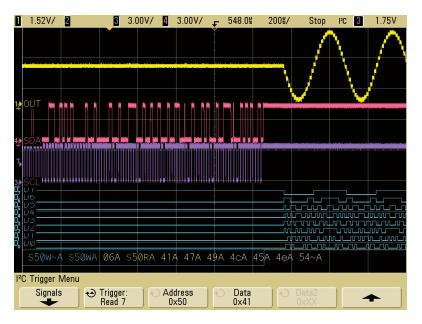
Mixed signal analysis option

If you work with both analog and digital circuitry, the InfiniiVision 6000L Series oscilloscope can help you see more signal activity in your designs. You can upgrade the 6000L Series oscilloscope to a 4 scope +16 logic timing channel mixed signal oscilloscope (MSO). With the MSO you can trigger on any combination of its scope and logic channels.

Easy programming transition

One of the biggest challenges in a new product's life cycle is the transition of its test system from development to manufacturing. With LXI, the transition can be achieved much more easily and cost effectively than with cardcage-based systems.

Engineers can use the LXI class C compliant InfiniiVision 6000A Series portable oscilloscope during the R&D phase, using the display, keypad and knobs to quickly access a wealth of measurement capabilities. When your product moves to manufacturing, you can use a system-optimized 6000L Series LXI oscilloscope without a display. Because the InfiniiVision 6000A and 6000L are 100% software compatible, your manufacturing system can use the software and test routines developed in R&D without any modification, while you save cost and rack space by moving from a standard bench-top oscilloscope to a 1U high oscilloscope without a display.



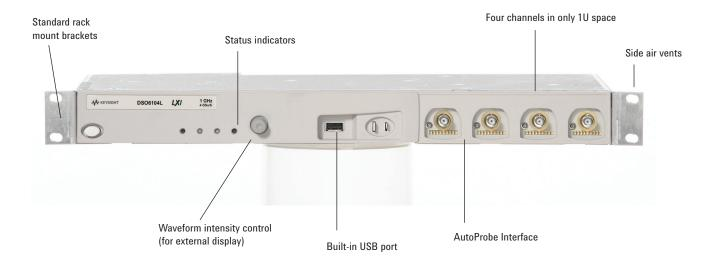
The MSO option lets you see the complex interactions among your signals on up to 20 channels at the same time.




The InfiniiVision 6000A and 6000L Series oscilloscopes are 100% software compatible, enabling smooth test system transition.

Keysight InfiniiVision 6000L Series Oscilloscopes:

The most space efficient LXI C compliant oscilloscopes





Performance characteristics

Sco		

Channels	Ch 1, 2, 3 and 4 simultaneous acquisition	
Bandwidth (-3 dB)*	DS06014L: DC to 100 MHz DS06054L: DC to 500 MHz DS06104L: DC to 1 GHz	
Maximum input	CAT I 300 Vrms, 400 Vpk, CAT II 100 Vrms, 400 Vpk With 10073C/10074C 10:1 probe: CAT I 500 Vpk, CAT II 400 Vpk 5 Vrms with 50 Ω input	
Full Scale range ¹	DS06014L: 1 mV/div to 5 V/div (1 M Ω) DS06054L: 2 mV/div to 5 V/div (1 M Ω or 50 Ω) DS06104L: 2 mV/div to 5 V/div (1 M Ω), 2 mV/div to 1 V/div (50 Ω)	
Input impedance	DS06014L²: 1 M Ω ± 1% 11pF DS06054L/6104L: 1 M Ω ± 1% 14pF or 50 Ω ± 1.5%, selectable	
Coupling	AC, DC	
Offset range	± 5 V on ranges < 10 mV/div ± 25 V on ranges 10 mV/div to 200 mV/div ± 75 V on ranges \geq 200 mV/div	
Connector	BNC	
BW limit	DS06014L: 20MHz DS06054L/6104L: 25 MHz selectable	
Noise peak-to-peak	DS06014L: 3% full scale or 2 mV, whichever is greater DS06054L: 3% full scale or 3.6 mV, whichever is greater DS06104L: 3% full scale or 4.5 mV, whichever is greater	
DC Vertical		

DC Vertical

Logic channels (with MSO option)

Number of channels	16 logic timing channels – labeled D15 - D0	
Maximum input frequency	250 MHz	
Sample rate	2 GSa/sec one pod*, 1 GSa/sec each pod	
Memory depth Standard memory	1 pod /both pod 8 Mpts/4 Mpts	
Vertical resolution	1 bit	
Threshold selections	TTL, CMOS, ECL, user-definable (selectable by pod)	
Maximum input voltage	±40 V peak CAT I	
Glitch detection	2 ns (min pulse width)	

Denotes warranted specifications, all others are typical. Specifications are valid after a 30-minute warm-up period and ±10 °C from firmware calibration temperature.

^{1 1} mV/div is a magnification of 2 mV/div. 2 mV/div is a magnification of 4 mV/div setting. For vertical accuracy calculations, use full scale of 16 mV for 1 mV/div sensitivity setting and 32 mV for 2 mV/div sensitivity setting.

setting and 32 mV for 2 mV/div sensitivity setting. 2 Four 50 Ω termination adapters are supplied with DSO6014L.

^{*} A pod is a group of 8 digital channels. either 0-8 or 9-16

A I .		
Λ α α α α	diai+al	CONVORCION
	(111111111111111111111111111111111111	
\neg	alultar	conversion

Vertical resolution	8 bits	
Sample rate	DS06014L: 2 GSa/sec DS06054L/6104L: 4 GSa/sec half channel, 2 GSa/sec each channel Equivalent-time sample rate: 400 GSa/s (when realtime mode is turned off)	
Memory depth Standard	2 channels/4 channels 8 Mpts/4 Mpts	
Time range	5 nsec/div to 50 sec/div (DSO6014L) 1 nsec/div to 50 sec/div (DSO6054L) 500 psec/div to 50 sec/div (DSO6104L)	
Acquisition		
Acquisition mode	Normal, Peak Detect, Averaging, High Resolution	
Peak detection	DS06014L: 1 nsec peak detect DS06054L/6104L: 250 psec peak detect	
Averaging	Selectable from 2,4,8,16,32,64 to 65536	
High resolution mode	Time base Bits of resolution < 100 nsec/div 8 500 nsec/div 9 2 μsec/div 10 10 μsec/div 11 ≥ 50 μsec/div 12	
Filter	Sinx/x interpolation	
Trigger system		
Sources	DS06xx4L: Ch 1, 2, 3, 4, line, ext and D0 - D15 for MSO enabled DSO	
Modes	Auto, Normal, Single	
Holdoff time range	~60 ns to 10 seconds	
Trigger jitter	15 psec rms	
Selections	Edge, pulse width, pattern, TV, duration, sequence, CAN, LIN, USB, I ² C, SPI, Nth edge burst	
Scope channel triggering		
Range (internal)	±6 div from center screen	
Sensitivity*	< 10 mV/div: greater of 1 div or 5 mV ≥ 10mV/div: 0.6 div	
	AC (~10 Hz), DC, noise reject, HF reject and LF reject (~ 50 kHz)	

Denotes warranted specifications, all others are typical. Specifications are valid after a 30-minute warm-up period and ±10 °C from firmware calibration temperature.

Logic (D15 - D0) channel triggering (with MSO option)		
Threshold range (user defined) ±8.0 V in 10 mV increments		
Threshold accuracy* $\pm (100 \text{ mV} + 3\% \text{ of threshold setting})$		
Predefined thresholds $TTL = 1.4 \text{ V}, CMOS = 2.5 \text{ V}, ECL = -1.3 \text{ V}$		
* Denotes warranted specifications, all other	s are typical. Specifications are valid after a 30-minute warm-up period and ±10 °C from firmware calibration temperature.	

External (EXT) triggering

	5
Input resistance	$1.015 \text{ k}\Omega \pm 5\% \text{ (DSO6014L)}$
	$2.14 \text{ k}\Omega \pm 5\% \text{ (DSO6054L/6104L)}$
Maximum input	±15 V
Range	±5 V
Sensitivity	DC to 100 MHz: 500 mV (DSO6014L)
	DC to 500 MHz: 500 mV (DSO6054L/6104L)
Coupling	AC (~ 3.5 Hz), DC, noise reject, HF reject and LF reject (~ 50 kHz)
Probe ID	Auto probe sense (DS06014L)
	Auto probe sense and AutoProbe interface (DSO6054L/6104L)

Measurement features

Automatic measurements	Measurements are continuously updated. Cursors track last selected measurement	
Voltage (scope channels only)	Peak-to-peak, maximum, minimum, average, amplitude, top, base, overshoot, preshoot, RMS,	
	standard deviation (AC RMS)	
Time	Frequency, period, + width, – width and duty cycle on any channels	
	Rise time, fall time, X at max Y (time at max volts), X at min Y (time at min volts), delay, and	
	phase on scope channels only	
Counter	Built-in 5-digit frequency counter on any scope channel. Counts up to the scope's bandwidth	
	(1 GHz max). The counter resolution can be increased to 8 digits with an external 10 MHz	
	reference.	
Threshold definition	Variable by percent and absolute value; 10%, 50%, 90% default for time measurements	
Cursors	Manually or automatically placed readout of horizontal (X, Δ X, 1/ Δ X) and vertical (Y, Δ Y).	
	Tracking cursors provide an additional mode for cursor positioning beyond the current manual	
	method. When cursor tracking is enabled, changing a cursor's x-axis position results in the y-	
	axis cursor tracking the corresponding y-axis (voltage, current, etc.) value. Additionally logic or	
	scope channels can be displayed as binary or hex values	
Waveform math	f (g(t))	
	g(t): { 1, 2, 3, 4, 1-2, 1+2, 1x2, 3-4, 3+4, 3x4}	
	$f(t)$: { 1-2, 1+2, 1x2, 3-4, 3+4, 3x4, FFT(g(t)), differentiate d/dt g(t), integrate $\int g(t) dt$, square root	
	$\sqrt{g(t)}$ } Where 1,2,3,4 represent analog input channels 1, 2, 3, and 4	
	Note: Channels 3 and 4 only available on DSO6xx4L models	
Measurement statistics	Statistical data for enabled measurements such as mean, min,max, standard deviation and coun	

FFT		
Points	Fixed at 1000 points	
Source of FFT	Scope channels 1, 2, 3 or 4, 1+2, 1-2, 1x2	
Window	Rectangular, flattop, Hanning	
Noise floor	–50 to –90 dB depending on averaging	
Amplitude	Display in dBV, dBm at 50 Ω	
Frequency resolution	0.05/(time per div)	
Maximum frequency	50/(time per div)	
Storage		
Save/recall (non-volatile)	10 setups and traces can be saved and recalled internally. Secure environment mode (-SEC) ensures setups and traces are stored to volatile memory.	
Storage type and format	USB 1.1 drive on front (/drive0) and rear (/drive5) panels Image formats: BMP (8 bit), BMP (24 bit) and PNG (24 bit) Data formats: X and Y (time/voltage) values in CSV, ASCII XY and binary format Trace/setup formats: Recalled	
1/0		
Standard ports	USB 2.0 high speed, 10/100-BaseT LAN, IEEE488.2 GPIB, XGA video output	
Max transfer rate	IEEE488.2 GPIB: 500 kbytes/sec USB (USBTMC-USB488): 3.5 Mbytes/sec 100 Mbps LAN (TCP/IP): 1 Mbytes/sec	
Remote front panel		
Built-in help	language support for English, German, French, Russian, Japanese, Traditional Chinese, Simplified Chines, Korean, Spanish, Portuguese and Italian	
Throughput of scope channels	100,000 waveforms/sec in real-time mode to remote monitor	
Resolution of video output	XGA	
Waveform controls	Waveform intensity of 256 levels, vectors on/off, infinite persistence on/off	
General characteristics		
Rack mounting	Supplied with all necessary hardware (except tools) for installation into a standard EIA 19-inch rack	
Physical size	43.5 cm W x 27 cm D x 4.2 cm H (without brackets)	
Weight	Net: 2.45 kg (5.4 lbs.) Shipping: 6.2 kg (13.6 lbs.)	
Probe comp output	Frequency ~1.2 kHz Amplitude ~2.5 V	

\circ	characteristics	/ ' ' '
General	characteristics	(CONTINUED)
acriciat	Characteristics	(COITCIII aca)

General characteristics (co	entinued)	
Trigger out When Triggers is selected (delay ~17 ns)	0 to 5 V into high impedance 0 to 2.5 V into 50 Ω	
When Source Frequency or Source Frequency/8 is selected	0 to 580 mV into high impedance 0 to 290 mV into 50 Ω	
Max frequency output	350 MHz (in source frequency mode when terminated in 50 Ω) 125 MHz (in source frequency/8 mode when terminated in 50 Ω)	
10 MHz ref in/out	TTL out, 180 mV to 1 V amplitude within 0 to 2 V offset	
Power requirements		
Line voltage range	100-240 V, 50/60 Hz auto ranging	
Line frequency	50/60 Hz	
Power usage	80 W max	
Environmental characterist	tics	
Ambient temperature	Operating -10 °C to +50 °C; non-operating -40 °C to +70 °C	
Humidity	Operating 95% RH at 40 °C for 24 hours; Non-operating 90% RH at 65 °C for 24 hours	
Altitude	Operating to 4,570 m (15,000 ft); non-operating to 15,244 m (50,000 ft)	
Vibration	Keysight class GP and MIL-PRF-28800F; Class 3 random	
Shock	Keysight class GP and MIL-PRF-28800F; (operating 30 g, 1/2 sine, 11-ms duration, 3 shocks/	
axis	along major axis. Total of 18 shocks)	
Pollution degree	Normally only dry non-conductive pollution occurs. Occasionally a temporary conductivity caused by condensation must be expected.	
Indoor use	This instrument is rated for indoor use only	
Other		
Installation categories	CAT I	
EMC	IEC 61326-1:1997, EN 61326-1:1997	
Safety	IEC 61010-1:2001, EN 61010-1:2001 Canada: CSA-C22.2 No. 1010.1:1992 UL 61010-1:2003	
Supplementary information	The product herewith complies with the requirements of the Low Voltage Directive 73/23/EEC and the EMC Directive 89/336/EEC, and carries the CE-marking accordingly.	

Ordering information

Model number	Description
DS06104L	1 GHz 4-ch DSO
DS06054L	500 MHz 4-ch DS0
DS06014L	100 MHz 4-ch DS0

Accessories included:

Model number	DS06104L/6054L	DS06014L
User's guide, Service guide, Programmer's guide	$\sqrt{}$	
Power cord	√	
10:1 divider passive probe per scope channel	V	
Keysight IO Libraries Suite 14.2	√	
Standard 3 year warranty	V	
GPIB extender	V	
50 Ω termination adapter		
Crossover LAN cable	V	$\sqrt{}$
Rack mount hardware	\checkmark	

Available options

Option number	Description	DS06014L	DS06054L/6104L
N2914A*	MSO upgrade kit	V	
N2915A*	MSO upgrade kit		V
N5427A(-SEC)	Secure environment mode	V	V
N5423A(-LSS)	I ² C/SPI triggering and decode option	V	V
N5424A(-AMS)	CAN/LIN triggering and decode option	V	V
N5454A(- SGM)	Segmented memory application	V	V
N5457A (- 232)	RS-232/UART triggering and decode	V	V
N5468A	I ² S Triggering and decode option	V	V
N5455A	Mask testing- limit	V	V

^{*} Includes a 54620-68701 logic cable kit, a label and an upgrade key code to activate the MSO features

Ordering information (continued)

Warranty and calibration options

All models include a standard 1-year warranty. Contact local sales office for prices of extended options:

Passive probes

Product number	Description
10070C	1:1 passive probe with ID
10074C	10:1 150MHz passive probe with ID (shipped standard with DSO6014L model)
10073C	10:1 500 MHz passive probe with ID (shipped standard with DSO6054L/6104L models)

Current probes

Product number	Description
1146A	100-kHz current probe, ac/dc
1147B	50-MHz/15A current probe, ac/dc with AutoProbe interface (power supply not required)
N2780A	2MHz/500A current probe, AC/DC
N2781A	10MHz/150A current probe, AC/DC
N2782A	50MHz/30A current probe, AC/DC
N2783A	100MHz/30A current probe, AC/DC
N2779A	Power supply for N278xA current probes

High-voltage probes

Product number	Description
10076A	100:1, 4 kV, 250-MHz probe with ID
N2771A	1000:1, 15 kV, 50-MHz high-voltage probe

Logic probes

Product number	Description
10085-68701	16:16 logic cable and terminator
54620-68701	16:2 x 8 logic input probe assembly

Ordering information (continued)

Active single-ended probes


Product number	Description
1144A	800-MHz active probe
1145A	2-channel 750-MHz active probe
1142A	Power supply for 1144A and 1145A
1156A	1.5-GHz active probe with AutoProbe interface (power supply not required)

Active differential probes

Product number	Description
N2791A	25 MHz differential probe
1130A	1.5 GHz InfiniiMax differential probe amplifier with AutoProbe interface (Order one or more InfiniiMax probe heads or connectivity kits per amplifier.)

Related Literature

Publication Title	Publication Type	Publication Number
Keysight 6000 Series Oscilloscopes	Data sheet	5989-2000EN/EUS
Keysight 6000 Series and 54600 Series Oscilloscope Probes and Accessories	Data sheet	5968-8153EN/EUS
Option SEC N5427A Secure Environment Mode Option	Data sheet	5968-5558EN
Next-Generation Test Systems	Application note	5989-2802EN
LXI: Going Beyond GPIB, PXI and VXI	Application note	5989-4371EN
Optimizing Test Systems for Highest Throughput, Lowest Cost and Ease of Integration with LXI Instruments	Application note	5989-4886EN
Open the Door to Simpler System Creation	Brochure	5989-2042EN
N5454A Segmented Memory Acquisition for Keysight InfiniiVision Series Oscilloscopes	Data sheet	5989-7833EN
Keysight Triggering and Hardware-based Decode (Option SND) for Keysight InfiniiVision Oscilloscoopes	Data sheet	5990-4198EN



Keysight Technologies Oscilloscopes

Multiple form factors from 20 MHz to >90 GHz | Industry leading specs | Powerful applications

myKeysight

myKeysight

www.keysight.com/find/mykeysight

A personalized view into the information most relevant to you.

www.axiestandard.org



AdvancedTCA® Extensions for Instrumentation and Test (AXIe) is an open standard that extends the AdvancedTCA for general purpose and semiconductor test. Keysight is a founding member of the AXIe consortium.

www.lxistandard.org



LAN eXtensions for Instruments puts the power of Ethernet and the Web inside your test systems. Keysight is a founding member of the LXI consortium.

www.pxisa.org



PCI eXtensions for Instrumentation (PXI) modular instrumentation delivers a rugged, PC-based high-performance measurement and automation system.

Three-Year Warranty



www.keysight.com/find/ThreeYearWarranty

Keysight's commitment to superior product quality and lower total cost of ownership. The only test and measurement company with three-year warranty standard on all instruments, worldwide.

Keysight Assurance Plans



www.keysight.com/find/AssurancePlans

Up to five years of protection and no budgetary surprises to ensure your instruments are operating to specification so you can rely on accurate measurements

www.keysight.com/quality



Keysight Electronic Measurement Group DEKRA Certified ISO 9001:2008 Quality Management System

Keysight Channel Partners

www.keysight.com/find/channelpartners

Get the best of both worlds: Keysight's measurement expertise and product breadth, combined with channel partner convenience.

For more information on Keysight Technologies' products, applications or services, please contact your local Keysight office. The complete list is available at: www.keysight.com/find/contactus

Americas

Canada	(877) 894 4414
Brazil	55 11 3351 7010
Mexico	001 800 254 2440
United States	(800) 829 4444

Asia Pacific

Australia	1 800 629 485
China	800 810 0189
Hong Kong	800 938 693
India	1 800 112 929
Japan	0120 (421) 345
Korea	080 769 0800
Malaysia	1 800 888 848
Singapore	1 800 375 8100
Taiwan	0800 047 866
Other AP Countries	(65) 6375 8100

Europe & Middle East

Austria	0800 001122
Belgium	0800 58580
Finland	0800 523252
France	0805 980333
Germany	0800 6270999
Ireland	1800 832700
Israel	1 809 343051
Italy	800 599100
Luxembourg	+32 800 58580
Netherlands	0800 0233200
Russia	8800 5009286
Spain	0800 000154
Sweden	0200 882255
Switzerland	0800 805353
	Opt. 1 (DE)
	Opt. 2 (FR)
	Opt. 3 (IT)

For other unlisted countries: www.keysight.com/find/contactus (BP-05-29-14)

0800 0260637

United Kingdom

