Atmospheric Sampling Systems

QMS100/200/300 — 100 amu, 200 amu, and 300 amu systems



- · 100, 200 or 300 amu systems
- · Pressures from 10 mbar to 1 bar
- · Better than 1 amu resolution
- •<0.5 second response time</p>
- Compact, transportable design
- 6 decades of dynamic range
- · RGA Windows software
- RS-232 computer interface
- QMS100 ... \$23,000 (U.S. list)
- · QMS200 ... \$24,000 (U.S. list)
- QMS300 ... \$25,500 (U.S. list)

QMS Series Atmospheric Sampling Systems

QMS series gas analyzers offer an efficient, cost-effective solution for a wide range of applications. These mass spectrometers simplify the task of on-line process monitoring, analysis of gas species, leak detection, and troubleshooting.

On-Line Monitoring

The QMS system can continuously sample gas at low flow rates of several milliliters per minute. The inlet can be equipped to sample at pressures from 1 bar to 10 mbar. Data is acquired continuously, as opposed to batch sampling which is employed by gas chromatographs. The QMS system has a fast response time of less than 0.5 seconds. Complete spectra can be recorded in seconds, and individual masses can be measured at rates up to 25 points per second.

Compact, User-Friendly Design

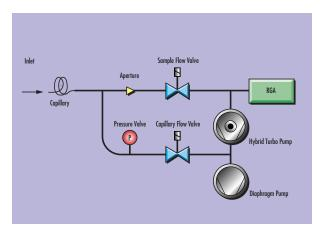
An advanced quadrupole mass spectrometer design, coupled with state-of-the-art pumping technology, allows the entire system to be integrated in a small, transportable package. The sampling inlet valves and pumps can be controlled from the front panel. Operation is easy and does not require a detailed understanding of the quadrupole or the pressure reducing inlet. Since the pumps contain no oil or other liquids, gravity has no effect on them which allows the unit to function either standing upright or laid on its side. Capillaries are used as sampling probes and are available in a variety of materials and sizes for different applications.



phone: (408)744-9040 www.thinkSRS.com

Principle of Operation

The QMS uses a two-stage, pressure-reducing inlet to sample gases at high pressure. This allows the use of a residual gas analyzer (which operates at high vacuum) as the detector. Different capillaries permit the system to sample at higher or lower pressures. A large flow is drawn through the capillary which drops the pressure three decades. A hybrid



OMS schematic

turbomolecular/drag pump draws a small amount of gas through an aperture, which reduces the pressure to about 10^{-6} Torr, while most of the flow is bypassed directly to a diaphragm pump. Solenoid valves control the gas flow. The entire system is controlled by a microprocessor which ensures correct operation of the pumps and valves. The software manages the spectrometer and acquires data in a choice of six different modes. An optional rear-panel, high-vacuum 2.75" Conflat® port provides direct access to the RGA.

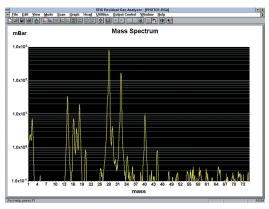
Bypass Flow Configuration

The bypass flow stream and the sample flow stream are recombined at the diaphragm pump, which makes it possible to use only one backing pump. This contributes to the system's small size. The bypass flow configuration is also critical to the fast response time of the QMS. Single-stage pressure reduction with leak valves would lead to extremely small flow rates and unreasonably long sample times. The bypass flow, on the other hand, gives a response time of less than 0.5 seconds from the tip of the capillary to the RGA chamber.

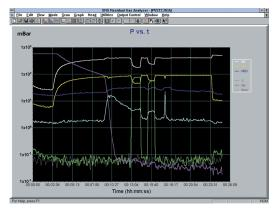
Windows Software

The QMS systems are supported with a Windows software package that runs on PCs. The intuitive graphical user interface allows measurements to be made quickly and easily. Data is captured and displayed in real time or scheduled for acquisition at specified time intervals. Features include analog and histogram scan modes, pressure vs. time plots, leak detection, annunciator mode, gas library, audio and visual

alarms, and comprehensive on-line help. Probe parameters can also be controlled and monitored through a high-level ASCII command set which allows easy integration into user control programs. A standard RS-232 interface is used as the data link to the host computer. A LabVIEW driver is also available on the SRS website.



RGA Windows software — Analog mode



RGA Windows software — P vs. T mode



RGA Windows software — Leak Detection mode



QMS100/200/300 Specifications

Inlet

Type Capillary (available in stainless

steel and PEEK)

Flow rate 1 to 10 milliliter per minute at

atmospheric pressure

Pressure 10 mbar to greater than 1 bar

(depending on capillary)

Mass Spectrometer

Quadrupole Type

Detectors Faraday cup and electron multi-

plier Range

100, 200 or 300 atomic mass units Resolution

Better than 0.5 amu at 10% of

peak height Detection limit <1 ppm

 5×10^{-6} mbar Operating pressure

Connections

Inlet 1/4" Ultra-Torr® fitting RS-232C, 28.8 kbaud, DB9 Computer interface

connector (25 ft. RS-232

cable included)

Software RGA Windows application

System

High-vacuum pump Hybrid turbo-molecular Diaphragm pump Advanced low pressure

Materials

Construction SS304 and SS316 Insulators Alumina, ceramic

Seals Viton®, buna-N, and nitrile

butyl rubber

Aluminum, Tygon® Miscellaneous

General

Start-up time 5 minutes from full stop

Max. ambient 35°C

operating temp. Power requirement

110 VAC/60 Hz or 220 VAC/50 Hz

(not field selectable)

7.06" × 17.25" × 24.80" (WHD) Dimensions Weight

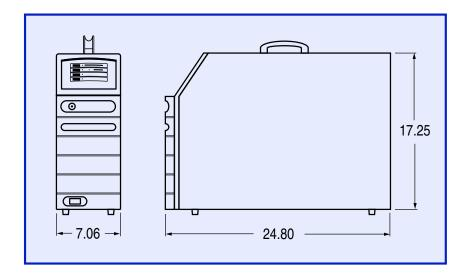
75 lbs.

Warranty One year parts and labor on defects

> in materials and workmanship. Pump seals and diaphragm warranted for 90 days.

Orderina Information

QMS100	100 amu sampling system	\$23,000
QMS200	200 amu sampling system	\$24,000
QMS300	300 amu sampling system	\$25,500
Option 01	High-vacuum rear port	\$500
O100BV	Bypass valve assembly w/ orifice	\$3500
O100REA	Ethernet adapter	\$495
PPM100	Optional stand-alone monitor	\$2495





QMS100 rear panel (w/ Option 01)

